# **ACTAAP**

Arkansas Comprehensive Testing, Assessment, and Accountability Program

# Mid-Year Biology End-of-Course Examination January 2015 DISTRICT AND SCHOOL TEST COORDINATORS' MANUAL

### **SECURITY WARNING**

All test items used in the Arkansas Comprehensive Testing, Assessment, and Accountability Program are CONFIDENTIAL and must be kept secure at all times. NO PART of this test may be reviewed, duplicated, or reproduced by ANY means. All test booklets and used answer documents must be returned as directed.

Unauthorized use, review, duplication, or reproduction of ANY or ALL portions of the test booklets and answer documents is prohibited.

#### **Important Dates**

January 20–21, 2015 Administration dates for Biology January 26, 2015 Make-up test administrations for Biology must be completed.

The success of the Arkansas testing programs depends upon your assistance. The Arkansas Department of Education thanks you for your valuable assistance in administering the Mid-Year Biology End-of-Course Examination. Arkansas Department of Education January 2015

#### PAGE

GENERAL INFORMATION
Overview of the Mid-Year Biology End-of-Course Examination
Overview of the ACTAAP
Mid-Year Biology End-of-Course Examination Contractor
Contact Information
IMPORTANT DATES
Schedule of Events for the Mid-Year Biology End-of-Course Examination
Guidelines for Students to be Tested
Students to be Tested
Disabled Students (P.L. 94-142)
Limited English Proficient (LEP) Students
First-Year Limited English Proficient Students
Transfer Students
Foreign Exchange Students
Migrant Students
Highly Mobile Students
Alternative Learning Environment (ALE)
STUDENTS NOT TESTED
Student Information
Student Identification Numbers
Ethnicity Codes
VERIFICATION AND CORRECTION OF STUDENT INFORMATION
Student Information from eSchoolPLUS
Preliminary Demographic Verification Roster
Student Labels
Students NOT Listed on the Preliminary Demographic Verification Roster/No Student Label
Incorrect Labels
PROCEDURES PRIOR TO TEST ADMINISTRATION
Advance Announcements
Preparing Students, Parents, and Teachers
Training Test Administrators
Selecting and Preparing Test Administration Site(s)
OVERVIEW OF MATERIALS
Non-secure Materials
District Materials
School Materials14
Secure Materials14
District Materials14
School Materials14
Shipping Inventory Documents
Large Print and Braille Test Booklets

#### PAGE

<b>TESTING GUIDEL</b>	INES AND	<b>SECURITY</b>
-----------------------	----------	-----------------

Test Security Guidelines	17
Test Security Procedures	
Test Security Affidavits	
Test Booklet Security Form	19
Transferring Materials from District to District	
Materials Prohibited during Test Administration	
Testing Environment	
Assigning Test Materials to Students	
Monitoring Students during Testing Sessions	
Alerts	
Testing Session Guidelines and Schedule	
Testing Session Guidelines and Schedule	
Session Time Limits	
Breaks between Sessions	
Interruption of Testing Sessions	
Make-up Testing Sessions	
Completing the "Teacher Use Only" Box	
Instructions for District Test Coordinators	
District Test Coordinator Responsibilities	
Inventorying Materials	
Distributing Materials	
Requesting Additional Materials	
Reporting Missing Test Booklets or Incorrect Test Booklet Security Numbers	
Duties during Testing	
General Procedures for Returning Test Materials	
Scoreable Materials Forms for Return	
Packaging the Scoreable Materials Return Shipment	
Nonscoreable Materials Forms for Return	
Packaging the Nonscoreable Materials Return Shipment	
CHECKLIST FOR DISTRICT TEST COORDINATORS	
General	32
Receipt of Materials	
Return of Testing Materials to Questar	
PROCEDURES FOLLOWING TEST ADMINISTRATION	
Test Administrator Instructions for Returning Test Materials to the School Test Coordinator	
Separate and Label Materials	
Organize Test Materials	
INSTRUCTIONS FOR SCHOOL TEST COORDINATORS	
School Test Coordinator Responsibilities	
Appointing and Training Test Administrators	
Inventorying Test Materials	
Distributing Test Materials to Test Administrators	
Pre-assigning Answer Documents	
Completing the Test Booklet Security Forms	

#### PAGE

Duties during Testing	
Completing Forms and Organizing Materials after Testing Packaging Materials for Return to the District Test Coordinator	
CHECKLIST FOR SCHOOL TEST COORDINATORS	
General	41
Receipt of Materials	
Checking and Preparing Materials for Return to the District Test Coordinator	
APPENDIX A	
Accommodations for Testing	
Students Not Tested	
Appendix <b>B</b>	
Reading, Recording, and Transcription of Student Responses	49
Appendix C	
Suggested Training Agenda	50
Appendix D	
Completing the "Teacher Use Only" Box	51
Completing the Teacher Use Only Box	
Appendix E	
AMO Quick Reference Guide	
Return Verification Access Quick Reference Guide	
Appendix F	
Sample Affidavit Waiver Form for Providing an Approved Accommodation	60
Sample Additional Materials Order Form	
Sample Additional Waterials Order Form	
Sample Secure Material Transfer Form	
Sample School Packing List	
Sample School Lacking List	
Sample Box Content List	
Sample Affidavit 1—District Level Test Security Form	
Sample Affidavit 2—School Level Test Security Form	
Sample Affidavit 3—Test Administrator Security Form	
Sample Test Booklet Security Form	
Sample Preliminary Demographic Verification Roster	
Sample Answer Document Demographic Form	
Sample School/Course Header Sheet	
Sample Classroom/Group Information Sheet	
Sample Scoreable Material Transmittal Form	
Sample Administration Feedback Form	
QUESTIONS REGARDING THE CRT COMPONENT OF THE ACTAAP	77

#### OVERVIEW OF THE MID-YEAR BIOLOGY END-OF-COURSE EXAMINATION

The Arkansas Comprehensive Testing, Assessment, and Accountability Program (ACTAAP) includes the Mid-Year Biology End-of-Course Examination for students completing Biology by the end of the first semester for high school graduation credit. The examination consists of multiple-choice and open-response questions that directly assess student knowledge. The *Arkansas Biology Science Curriculum Framework* are the basis for development of the Mid-Year Biology End-of-Course Examination.

Results of the examination will be provided for all students, schools, and districts.

#### **OVERVIEW OF THE ACTAAP**

The goals for the ACTAAP are

- to improve classroom instruction and learning;
- to support public accountability by exemplifying expected achievement levels and reporting on student and school performance;
- to provide program evaluation data; and
- to assist policymakers in decision-making.

#### THIS DISTRICT AND SCHOOL TEST COORDINATORS' MANUAL

This manual contains general information related to the Mid-Year Biology End-of-Course Examination, information on key events related to the test administration, and the overall administration schedules. It also contains specific instructions for District and School Test Coordinators including procedures for the receipt and inventory of test materials, the distribution of materials to schools and to Test Administrators, and the return of materials. Specific information and instructions for Test Administrators are contained in the Mid-Year Biology End-of-Course Test Administration Manual.

District and School Test Coordinators should read this manual thoroughly, and also be familiar with the information provided in the Mid-Year Biology End-of-Course Test Administration Manual.

#### MID-YEAR BIOLOGY END-OF-COURSE EXAMINATION CONTRACTOR

The Arkansas Department of Education (ADE) has contracted with Questar Assessment, Inc. (Questar) for the development, production, distribution, collection, and scoring of Mid-Year Biology End-of-Course Examination assessment materials. Materials will be shipped from and returned to Questar.

#### **CONTACT INFORMATION**

With questions related to policy	The Office of Student Assessment, Arkansas Department of Education, 501-682-4558
With questions about materials or to order additional materials	Questar Assessment, Inc. Customer Service ARCustomerSupport@QuestarAI.com, 800-643-8547

#### SCHEDULE OF EVENTS FOR THE MID-YEAR BIOLOGY END-OF-COURSE EXAMINATION

Event	Date
Districts receive non-secure materials	January 5, 2015
Districts receive secure materials	January 5, 2015
Districts complete correction of student information for Biology	January 16, 2015
Districts administer the Mid-Year Biology End-of-Course Examination	January 20–21, 2015
Districts complete Biology make-up testing	January 26, 2015
Deadline for districts to return scoreable materials for Biology	January 28, 2015
Deadline for districts to return nonscoreable materials for Biology	January 29, 2015

Testing shall be conducted on the dates given above. No part of the examination may be given early. Early testing constitutes a breach of security. See the "Testing Guidelines and Security" section beginning on page 17 for more information about test security.

#### **Students to be Tested**

It is important to know who should be tested. The Mid-Year Biology End-of-Course Examination should be administered to all who can be tested under standardized conditions, with or without accommodations.

The *Mid-Year Biology End-of-Course Examination* should be administered to **all** students completing Biology for high school graduation credit who are eligible for testing under standardized conditions, with or without accommodations. A student enrolled in a concurrent credit course for high school credit in Biology must test.

A student who completes a summer school or correspondence course also tests at mid-year. Any student who falls into this category and who is enrolled in an Arkansas school **on or before** the day of testing should be administered the Mid-Year Biology End-of-Course Examination.

All students, including the following, should be tested:

- Title I students—all students identified as eligible for Free and/or Reduced Lunch
- Transfer students
- LEP students—with or without accommodations
- Disabled students—if their IEP indicates paper and pencil testing is appropriate, with or without accommodations
- Alternative Learning Environment (ALE) students
- Foreign exchange students
- Day Treatment students

#### Exceptions:

- Homebound students
- Home-schooled students
- Incarcerated students
- Students in Residential Treatment Centers
- Students in Juvenile Detention Centers

The following guidelines apply to exceptional students.

#### **DISABLED STUDENTS (P.L. 94-142)**

All students, including students identified as disabled pursuant to P.L. 94-142 and under Section 504 of the Rehabilitation Act of 1973, as amended, who are enrolled in Biology for high school graduation credit must take the *Biology End-of-Course Examination*, with or without accommodations. Students enrolled in a grade 10 resource science class must participate in the Alternate Portfolio Assessment for Grade 10 Science. Students in School Age Programs (DDS) are to be tested. This requirement began with the 2002–2003 school year. Additionally, students in Day Treatment Programs are to be assessed. (See Director's Memo IA-04-110, created 05/13/2004.)

A student's Exceptional Student Identification (ESI) code must be coded by the School Test Coordinator (or designated person) in the "Teacher Use Only" box on the student answer document, as appropriate, regardless of whether or not a student label is used. This information is **not** included in the student label barcode or on the Preliminary Demographic Verification Roster. Specific directions for coding student answer documents are provided in the Mid-Year Biology End-of-Course Test Administration Manual and in Appendix D of this manual. Students identified as disabled will receive an Individual Student Report and will be included in the IEP Summary Report, as well as in the Combined Population Report. Do not code the Special Education Accommodations section for students with a 504 Plan. However, students may still receive accommodations that are in their 504 Plans and used regularly in the classroom.

#### LIMITED ENGLISH PROFICIENT (LEP) STUDENTS

Limited English Proficient students eligible for the *Mid-Year Biology End-of-Course Examination* should be tested, with or without accommodations.

Identification of a student as LEP is included in the student label barcode and on the Preliminary Demographic Verification Roster. A student's LEP status does not need to be coded on the answer document if a student label is used. If a student label is not used for an LEP student, the School Test Coordinator (or designated person) must code the student's answer document by filling in the circle for Limited English Proficient in the "Teacher Use Only" box. Specific directions for coding student answer documents are provided in Appendix D of this manual. Students identified as LEP will receive an Individual Student Report and will be included in the LEP Summary Report, as well as in the Combined Population Report.

#### FIRST-YEAR LIMITED ENGLISH PROFICIENT STUDENTS

LEP students in their first year in the U.S. are not exempt from the Mid-Year Biology End-of-Course Examination.

First-year LEP students must be identified as such on their answer documents regardless of whether or not a student label is used. To identify first-year LEP students, the School Test Coordinator (or designated person) must code each student's answer document by filling in the circle for LEP student less than one year in the U.S. in the "Teacher Use Only" box. This information is **not** included in the student label barcode or on the Preliminary Demographic Verification Roster. Specific directions for coding student answer documents are provided in Appendix D of this manual. Once the answer documents are returned for scoring, students cannot be reassigned.

#### **TRANSFER STUDENTS**

Any student meeting the criteria for taking the *Mid-Year Biology End-of-Course Examination*, who is enrolled in school **on or before** the first day of testing, should be tested. District Test Coordinators must contact the ADE Office of Student Assessment for instructions regarding the transfer of a used answer document for any student moving from one district to another during testing.

#### FOREIGN EXCHANGE STUDENTS

Foreign exchange students meeting the criteria for taking the *Mid-Year Biology End-of-Course Examination* must be tested. The School Test Coordinator (or designated person) may identify a foreign exchange student by filling in the appropriate circle in the "Teacher Use Only" box. In this case, the student will receive an Individual Student Report and will count toward the percent tested in science. The student's scores will not be included in school, district, or state summary reports. If the circle labeled "Foreign Exchange" is **not** coded, the student's scores will be included in summary reports. Specific directions for coding student answer documents are provided in Appendix D of this manual.

#### **MIGRANT STUDENTS**

To identify migrant students, the School Test Coordinator (or designated person) must code each student's answer document by filling in the circle for Migrant Student in the "Teacher Use Only" box. This information is **not** included in the student label barcode or on the Preliminary Demographic Verification Roster. Specific directions for coding student answer documents are provided in Appendix D of this manual.

Students should be identified as migrant if they meet the following guidelines: Children of migratory agricultural workers or migratory fishers, including children who are workers themselves and the spouses of such workers, who have been identified by the Migrant Education Program (MEP) as migrant children.

For questions related to migrant student information, the District Test Coordinator should contact Stan Young at 501-324-9660.

#### **HIGHLY MOBILE STUDENTS**

Any student enrolled in the school or moving between schools in the district **after** October 1, 2014, should be identified as highly mobile.

A student's highly mobile status is **not** included in the student label barcode or on the Preliminary Demographic Verification Roster. It must be coded on each student's answer document by filling in the circle for Highly Mobile in the "Teacher Use Only" box on the answer document. Specific directions for coding student answer documents are provided in Appendix D of this manual.

#### ALTERNATIVE LEARNING ENVIRONMENT (ALE)

Alternative Learning Environment students enrolled in Biology shall participate in the Mid-Year Biology End-of-Course Examination. The testing location may be decided by the district. Testing materials must be kept secure at all times. All persons who transport, handle, or administer the test at an ALE must be **currently** licensed by the ADE as a teacher or administrator and must be properly trained in test administration procedures.

The School Test Coordinator is responsible for completing the Student Not Tested information, or they may assign a designated person to do so.

Every student who meets the requirement to test at mid-year and/or receives a student label must be accounted for. If a student does not submit an answer document for scoring, a Student Not Tested Form **or** answer document must be returned with a "Student NOT Tested" reason coded. If a student is not testing and did not receive a student label, if the label is damaged, or if a <u>student's school, grade, State ID number, and/or last name</u> are incorrect, do not use the Student Not Tested Form. In these cases, an answer document must be returned with student demographic information completed **and** a not tested reason coded on page 2 of the answer document. Do not fill in a "Student NOT Tested" reason code on the answer document if any questions have been answered by the student—this code is used only when there are no student answers on the answer document. If an answer document is used to indicate a "Student NOT Tested" reason code and the student responds to at least one question, the student will be considered tested and the "Student NOT Tested" code will be ignored.

Do not submit more than one document type for each student.

The Student Not Tested Form should be used, prior to testing, when a student who received a student label will not be taking the examination. The student labels for students not testing should be placed on the Student Not Tested Form with the appropriate reason code entered above each student label. Up to four (4) student labels may be placed on a single form. Student Not Tested Forms are returned in the Scoreable Materials Return Shipment. Please follow the instructions provided in the manuals and return kits for returning forms. Maintain copies of the completed Student Not Tested Forms for your district records.

For a student who refused to take **all** portions of the test, the School Test Coordinator (or designated person) should fill in the circle next to SRT ("Student Refused to Test") on page 2 of the answer document. "Student Refused to Test" is not a reason provided on the Student Not Tested Form. The Test Administrator must notify the School Test Coordinator of any student refusing to take **all** portions of the test.

If the reason a student did not test is not listed on the answer document, or if a student refused to take **all** portions of the test, the District Test Coordinator must contact the ADE Office of Student Assessment at 501-682-4558 for further instructions. Testing procedures for the district must include the manner in which the District Test Coordinator will be notified.

All other information requested on the front of the answer document must be completed as appropriate for the student according to the instructions provided in the manuals (student labels must be used if provided). No special handling of the answer documents is required. They are to be considered **used** answer documents and submitted along with the scoreable materials for students taking the test.

#### Erasures

If a "Student NOT Tested" reason code has been filled in on an answer document, the student answer portion of the answer document must be completely blank and contain no eraser marks. Eraser marks may be picked up by the scanners, resulting in the student receiving a score. Answer documents that are returned with a filled in "Student NOT Tested" reason code and one or more student answers and/or any eraser marks on the student answer portion of the answer document will be scored and included in all applicable reports.

**Important:** Any blank answer document with a student label or demographic information on it **without** a "Student NOT Tested" reason bubbled WILL BE SCORED.

#### **Student Identification Numbers**

A 10-digit State Reporting Identification Number is required for the ACTAAP and is included on the student label. If a student label is not used, both a 10-digit State Reporting Identification Number\* and a Social Security Number (SS ID) need to be completed on the student answer document. The ADE will provide districts with a range of federally-assigned identification numbers to use if parents object to providing their child's Social Security Number or if none is available. (See Director's Memo ACC-01-028, created September 25, 2000.) Social Security Numbers or federally-assigned identification numbers will be suppressed on reports. Prior to the first day of testing, advise students to have their 10-digit State Reporting Identification Numbers and Social Security Numbers or federally-assigned identification numbers available on the first day of testing. Please contact Susan Gray at the ADE Office of Student Assessment at 501-682-4559 for additional information.

#### **ETHNICITY CODES**

If a student label is not used, the student or School Test Coordinator should fill in the circle(s) on the answer document in box 6 (Ethnic Background) beside the best description(s) of the student's ethnic background. More than one circle may be filled in when it is appropriate to do so. The Preliminary Demographic Verification Roster will show only one ethnicity code. If a student's record in eSchoolPLUS shows Hispanic and any additional ethnicity code, the ethnicity code on the roster will show "Hispanic." If a student's record in eSchoolPLUS shows two or more ethnicity codes not including Hispanic, the ethnicity code on the roster will show "Two or More." The ethnicity codes on the Preliminary Demographic Verification Roster are as follows:

- 1. Hispanic
- 2. Asian
- 3. Native Hawaiian/Pacific Islander
- 4. American Indian/Alaska Native
- 5. Black
- 6. White
- 7. Two or More (included only on the roster and reports)

Students will be reported with only one ethnicity code. If a student or School Test Coordinator has filled in the circle next to Hispanic and any additional ethnicity code, the student will be reported as "Hispanic." If a student or School Test Coordinator has filled in the circles next to two or more ethnicity codes not including Hispanic, the student will be reported as "Two or More." The ethnicity filled in on the answer document should match the student's ethnicity in eSchoolPLUS.

<sup>\*</sup>If a student is new to the state of Arkansas and does not have a 10-digit State Reporting Identification Number, this section may be left blank.

#### STUDENT INFORMATION FROM ESCHOOLPLUS

Student information used for reporting purposes will be pulled from eSchoolPLUS and provided to Questar. Student information in eSchoolPLUS is pulled twice. Data from the first pull are used to produce the Preliminary Demographic Verification Rosters and student labels. Data for reporting purposes are pulled shortly after the deadline for correcting student information. See dates below.

The updated/corrected information in eSchoolPLUS will **override** information in the student label barcodes and filled in on student answer documents (with the exception of the sections of the "Teacher Use Only" box denoted with an asterisk that need to be completed by the School Test Coordinator or designated person). Please note that if the student's <u>school, grade, State ID number, and/or last name</u> are incorrect on the Preliminary Demographic Verification Roster, the student label cannot be used and all demographic information must be completed on the answer document. Therefore, it is critical that student information be verified and corrected as needed within the allotted time frame.

#### IMPORTANT: Student information for reporting purposes will be pulled from eSchoolPLUS at the end of the day on Friday, January 16, 2015 for the *Mid-Year Biology End-of-Course Examination*. Students will be reported according to the information in the system when the data are pulled and any incorrect information CANNOT be changed after this point.

#### **PRELIMINARY DEMOGRAPHIC VERIFICATION ROSTER**

A Preliminary Demographic Verification Roster will be provided to each school; districts will be provided with copies for each school within the district where students are being tested. Preliminary Demographic Verification Rosters are also located on ServicePoint prior to testing. The roster contains the following information for each student as it appears in eSchoolPLUS: student name, grade, birth date, State Reporting Identification Number, SS ID, gender, ethnicity, Monitored Former LEP status, LEP status, Free and/or Reduced Lunch status, and Gifted and Talented status. The rosters should be used to verify the accuracy of student information in eSchoolPLUS. Do **not** use the student labels for verification purposes (the rosters contain additional information not visible on the student labels).

If the student's <u>school, grade, State ID number, and/or last name</u> are incorrect on the Preliminary Demographic Verification Roster, the student's label cannot be used and all demographic information must be bubbled on the answer document. If any other information is incorrect, the student label **must** be used. Information in the student label barcodes will be used to match students to the appropriate, corrected record in eSchoolPLUS. If a student label is not provided or a label is damaged, all demographic information on the answer document must be completed.

All information on the Preliminary Demographic Verification Roster must be checked carefully. If any of the information on the roster is not correct, it **must** be updated in eSchoolPLUS by the end of the day on **Friday, January 16, 2015**, **for Biology.** 

#### **Student Labels**

Student labels are provided for use on answer documents so that student information will not need to be entered and coded for students for whom labels have been provided. The labels will contain district and school information, the student's name, State Reporting Identification Number, birth date, gender, ethnicity, grade, and subject. The label also includes additional student information in the barcode (SS ID, Monitored Former LEP status, LEP status, Free and/or Reduced Lunch status, and Gifted and Talented status); therefore, the Preliminary Demographic Verification Roster must be used to check the student information prior to testing.

The student labels will be provided to each school in alphabetical order by student last name and will need to be separated and sorted by testing classroom/group. Labels are provided on perforated strips to facilitate the separation of individual labels. If a label is torn or damaged during the separation process, do **not** use it. Instead, enter and code all demographic information on the answer document for that student.

It is extremely important that labels be affixed correctly so that the scanning equipment can properly read the barcode. Labels must be carefully and precisely affixed within the dotted lines in the middle of the answer document (or within the dotted lines on the Student Not Tested Form). The bottom of the label should be aligned with the triangular marks (the label will partially cover the student name grid on the answer document). Do not apply the student label to box 1. Student information cannot be captured if the label is not applied in the correct space.

Information requested in box 1 (District/School/Class Information) **must** be entered (either by the student prior to the start of testing on Day 1 or by the Test Administrator prior to distributing answer documents to students). If a label is used, only the Classroom/Group Name field in box 1 and sections of the "Teacher Use Only" box with an asterisk must be completed.

#### Students NOT Listed on the Preliminary Demographic Verification Roster/No Student Label

Complete all demographic information on the front of the answer document when there is no student label provided. If a student is not listed on the roster, check to see if the student's information is in eSchoolPLUS, verify, and make corrections as necessary. If a student is not listed on the roster or there is no information in eSchoolPLUS, verify that the student information on the answer document is complete and add or correct the student's information in eSchoolPLUS.

**Note:** Both the Preliminary Demographic Verification Rosters and student labels contain confidential student information and must be handled accordingly. When not in use, they must be kept in a secure location. Rosters and damaged student labels must either be shredded or otherwise disposed of in a secure manner.

Instructions for completing the "Teacher Use Only" box are in Appendix D of this manual. An asterisk indicates that a section needs to be completed regardless of whether or not a student label is used.

#### **Incorrect Labels**

If the student's <u>school, grade, State ID number, and/or last name</u> are incorrect on the Preliminary Demographic Verification Roster, the student's label cannot be used and all demographic information must be bubbled. If any other information is incorrect, the student label **must** be used. Information in the student label barcodes will be used to match students to the appropriate, corrected record in eSchoolPLUS. If a student label is not provided or a label is damaged, all demographic information on the answer document must be completed by the student or Test Administrator.

#### **ADVANCE ANNOUNCEMENTS**

An announcement of testing dates and a reminder before the first day of testing is necessary. Testing dates should be made known to parents and students in advance so that students come to school well-rested and equipped with two No. 2 pencils on the days of the test. **ONLY No. 2 pencils may be used on answer documents.** Golf, mechanical, or any pencil that is not a No. 2 pencil, including No. 2.5 pencils, may not be used. Responses may not be captured if any writing instrument other than a No. 2 pencil is used. It is recommended that Parent Notification Pamphlets (A Note to Parents) be distributed to parents two weeks prior to testing. Parent Notification Pamphlets are included in the Non-secure Materials Shipment.

There should also be an advance announcement to students that they should have their Social Security Numbers or federally-assigned identification numbers and State Reporting Identification Numbers available on the first day of testing. The use of a Social Security Number (SS ID) or a federally-assigned identification number and a State Reporting Identification Number is required for student demographic information if a student label is not used. See page 8 of this manual for information about the use of Social Security Numbers and State Reporting Identification Numbers for student identification purposes.

Note: If a student label is used, a Social Security Number is not required.

#### PREPARING STUDENTS, PARENTS, AND TEACHERS

Student, parent, and teacher attitudes strongly influence the overall success of the test administration. Parent and teacher attitudes influence student attitudes which, in turn, will be reflected in student performance results. There are a number of reasons why students bring negative attitudes to the testing process, many of which can be directly linked to the attitudes of the adults who are supposed to be supporting student success. The following is a partial list of attitudes, perceptions, or circumstances that will significantly impact the test results:

- The testing program lacks importance (to students or parents).
- The tests are too difficult or too easy.
- The tests do not reflect what the student needs to know to be prepared for the future.
- Teachers do not seem to care.
- Parents do not seem to care.
- Testing conditions are not conducive to good concentration.
- The test administration is poorly organized, confusing, or haphazard.
- Test results are misunderstood or misinterpreted.

In order to mitigate these perceptions, it is essential that District and School Test Coordinators, Test Administrators, and all district personnel work together to provide a testing experience that maximizes student performance results. It is important that district staff model behaviors that demonstrate positive and constructive attitudes toward testing. The following preparations should also be instituted:

- Stress the importance of the examination to both students and parents well in advance of testing.
- Stress the importance of the examination to teachers well in advance of testing.
- Underscore the importance of testing by characterizing the Mid-Year Biology End-of-Course Examination as a crucial component of education within Arkansas that reflect the types of skills deemed necessary for a successful educational experience.

#### TRAINING TEST ADMINISTRATORS

District Test Coordinators, School Test Coordinators, and Test Administrators, as well as all personnel who administer the Mid-Year Biology End-of-Course Examination and/or act in a supervisory capacity during testing, must be **currently** licensed by the ADE as Arkansas teachers or administrators. An essential role for the District and School Test Coordinators is training the Test Administrators. This training is required by law and helps to overcome some of the negative perceptions about testing.

The district must develop and conduct training sessions for Test Administrators prior to the test administration. The Mid-Year Biology End-of-Course Examination Test Administration Manual should be distributed upon receipt so that Test Administrators may review it prior to training. Test Administrators should have the opportunity to obtain answers to questions they may have at a formal training session. A formal training session should be held at least three (3) days prior to testing and should include a review of the following:

- the testing schedule, testing procedures, and Test Administrator responsibilities
- the Mid-Year Biology End-of-Course Examination Test Administration Manual
- students to be tested and how to appropriately provide accommodations for testing
- preparation of materials prior to and after testing
- the dates by which materials must be prepared for testing and returned to the School Test Coordinator
- all security requirements to be followed prior to, during, and after testing
- testing group size-there should be one Test Administrator appointed for each group of 25 students

Appendix C contains an outline of a suggested training agenda.

#### **SELECTING AND PREPARING TEST ADMINISTRATION SITE(S)**

Because the administration of the Mid-Year Biology End-of-Course Examination requires that a substantial amount of testing be done in just a few days, preparation for the receipt of materials, test administration, and return of materials is critical. Since students must use the SAME test booklet and answer document each day of the test, it is strongly advised that students be tested in the same group each day. This should be taken into consideration when selecting a site.

Each District Test Coordinator must work with the School Principal or School Test Coordinator to identify the testing arrangements that will best

- maintain the security of the test materials before, during, and after testing;
- allow materials to be quickly and accurately distributed to and collected from students each day of testing;
- provide an environment for the students that is comfortable and conducive to testing; and
- ensure that students are not interrupted during a testing session.

Some guidelines that can be used in selecting a test administration site are to

- choose the administration site well in advance of testing;
- make sure the room is well-lighted, adequately ventilated, and free from distractions;
- make sure each student has enough space to work (i.e., space to open a test booklet, to open and write in an answer document; and
- make sure there will be sufficient space between students to discourage cheating.

Just prior to testing, Test Administrators should prepare the administration site by

- removing or covering all visual aids in the room that might provide clues to answers; and
- posting a sign announcing: "TESTING—PLEASE DO NOT DISTURB."

#### **Non-secure Materials**

The Non-secure Materials Shipments will include district and school materials for returning shipments to Questar. Each school's materials will be boxed and labeled by school to facilitate distribution. **District Test Coordinators are responsible for inventorying materials immediately upon receipt.** The materials for the District Test Coordinator will be packaged separately in the district box. The Non-secure Materials Shipment will include the following materials:

#### **District Materials**

- District Packing List
- Shipment Summary List
- Box Content Lists (when there is more than one box in the shipment)
- Cover Memo
- Parent Notification Pamphlets (A Note to Parents)-1 package of 25 for district use
- District and School Test Coordinators' Manual (this manual)—2 copies for the district
- Test Administration Manual—1 copy per course
- Copy of the Preliminary Demographic Verification Rosters for each school in the district
- Student Not Tested Forms-packages of 10
- Paper Bands
- Test Security Affidavit 1—1 copy
- Test Security Affidavits 2 and 3—overage to be distributed to schools, as needed
- School/Course Header Sheets—overage to be distributed to schools, as needed
- Classroom/Group Information Sheets—overage to be distributed to schools, as needed
- Scoreable Materials Return Kits
  - Return Instructions for Scoreable Materials
  - District Scoreable Materials Transmittal Forms
  - UPS Labels
  - Scoreable Questar Return Shipping Labels (YELLOW Biology)
- Nonscoreable Materials Return Kit
  - Return Instructions for Nonscoreable Materials
  - UPS Labels
  - Nonscoreable Questar Return Shipping Labels (BLUE for Biology)

#### **School Materials**

- School Packing List
- Shipment Summary List
- Box Content Lists (when there is more than one box in the shipment)
- Parent Notification Pamphlets (A Note to Parents)—packages of 25
- District and School Test Coordinators' Manual-1 copy
- Test Administration Manuals—1 copy per every 20 students tested
- Answer documents—packages of 10
- Student Labels
- Preliminary Demographic Verification Roster-1 copy for the school
- Student Not Tested Forms—packages of 10
- Test Security Affidavits 2 and 3
- School/Course Header Sheets
- Classroom/Group Information Sheets
- **Important:** Care must be taken in the handling and storage of student labels and Preliminary Demographic Verification Rosters since they contain personal information about students that should be kept private.

#### **SECURE MATERIALS**

The following materials are packaged for the district and by school. **District Test Coordinators are responsible for inventorying all materials immediately upon receipt.** 

#### **District Materials**

The following materials are for District Test Coordinator use:

- District Packing List
- Shipment Summary List
- Box Content Lists (when there is more than one box in the shipment)
- Secure Materials Report
- Cover Memo

#### **School Materials**

- School Packing List
- Shipment Summary List
- Box Content Lists (when there is more than one box in the shipment)
- Test Booklet Security Forms
- Test Booklets
- Large Print test booklets and associated materials (if ordered)
- Braille test booklets and associated materials (if ordered)
- **Note:** Testing materials must match the number of students to be tested. No extra test booklet is provided for the Test Administrator.

#### **Shipping Inventory Documents**

Materials shipped for the Mid-Year Biology End-of-Course Examination will arrive with the following inventory documents for your use.

- **Packing List**—Packing Lists will be provided and show a summary of the total quantities of materials included in all boxes of the shipment. Each district will receive a District Packing List (in Box 1), and each school will receive a School Packing List (in Box 1) for each shipment.
- Shipment Summary List—The Shipment Summary List will list all boxes in the shipment and the quantity of materials contained in each box. Each district will receive a District Shipment Summary List (in Box 1), and each school will receive a School Shipment Summary List (in Box 1) for each shipment.
- **Box Content List**—The Box Content List will list all materials that will be included in each box. A Box Content List will not be included when there is only one box in the shipment.
- Secure Materials Report—A Secure Materials Report for the district will include a list of all secure materials in the shipment, with the range of test booklet security ID numbers shipped to all schools in the district.

#### LARGE PRINT AND BRAILLE TEST BOOKLETS

Large Print and Braille test booklets are available for the Mid-Year Biology End-of-Course Examination. The District Test Coordinator will have requested Large Print and Braille editions for students during the enrollment process. If there are additional students who will require these editions prior to testing, please contact Questar's Arkansas Customer Service at 800-643-8547 to request additional Large Print and Braille testing materials. **See page 49 for information regarding the transcription of Large Print and Braille test booklets.** 

Districts that ordered Large Print and Braille test booklets will receive the test booklets and associated materials in the regular school shipments, which should be distributed within the schools for which they were ordered.

The Large Print Kit will include:

- a Large Print test booklet, shrink-wrapped
- a standard-sized answer document
- a Test Administration Manual
- a line template

The Braille Kit will include:

- a Braille test booklet, shrink-wrapped
- a standard-sized answer document
- a Test Administration Manual

Large Print and Braille test booklets will now be included in the school shipment of materials. Separate Test Booklet Security Forms for Large Print and/or Braille test booklets will be provided in the school shipment for districts that ordered Large Print and/or Braille materials. These Test Booklet Security Forms should be used during testing for Test Administrators to count and sign out the test booklets when they are distributed each day prior to testing, and for the School Test Coordinator to sign in the test booklets when they have been returned and counted each day after testing.

#### **Test Security Guidelines**

# Maintaining test security is a very serious responsibility for all currently licensed Arkansas personnel. Testing improprieties, including breaches of test security, are actions for which teaching/administrative licenses can be revoked.

Districts must have a system in place to ensure that all materials are accounted for and kept secure during testing. Any action that leads to the invalidation of student test scores or compromises the security of the tests or test results will be viewed by the Arkansas Department of Education as an inappropriate use or handling of tests and will be treated as such. The following guidelines are to assist in determining which activities constitute testing improprieties, including breaches of test security:

- 1. The Superintendent or his/her designee in each school district shall be responsible for coordinating all local assessment activities.
- 2. All District Test Coordinators, School Test Coordinators, and Test Administrators shall be **currently** licensed by the Arkansas Department of Education as teachers or administrators.
- 3. The tests must be administered on the scheduled dates as specified in the manuals for the current administration. No portion of the test may be given early.
- 4. All test materials shall be inventoried upon receipt at the district and school. Test booklets must be kept in a secure area at all times, except during the formal testing sessions.
- 5. The tests must be administered in strict accordance with the instructions outlined in the manuals for the current administration. These instructions include reading directions verbatim to students during testing.
- 6. Test booklets must be distributed to all students in spiral order, including special education and LEP students. Distributing forms incorrectly is considered a testing irregularity.
- 7. The Superintendent or his/her designee in each school district shall be responsible for ensuring that all district personnel involved in the testing have been properly trained as specified by the Arkansas Department of Education.
- 8. The Superintendent or his/her designee in each school district shall be responsible for ensuring that all assessment documents and student identification information are properly and accurately coded and that **all** students have participated in the appropriate grade-level assessment(s).
- 9. The Superintendent or his/her designee in each school district shall be responsible for ensuring that Individualized Education Programs, Limited English Proficient Assessment Plans, and/or 504 Plans shall specify any state-approved accommodation(s) available to students participating in the administration of standard state assessments.
- 10. The Superintendent or his/her designee in each school district shall be responsible for ensuring that all students enrolled in a state-tested grade or course shall be accounted for in the State Assessment System.
- 11. District staff may **not** read, review, or in any way duplicate or reproduce the test booklets, the associated test items, the writing prompts, or other secure materials. Removing or copying the Mathematics and/or Science Reference Sheet provided in or with the test booklets is a breach of security.
- 12. All District Superintendents, District Test Coordinators, School Principals, School Test Coordinators, and Test Administrators must sign the appropriate Test Security Affidavit. All Test Security Affidavits must be returned to Questar with the scoreable materials.
- 13. Students must not be exposed to answers of items at any time before, during, or after testing. Upon reporting, customized CRT items that contribute to at least 50% of the total number of items on the student score report will be released and may be used by public schools for instructional purposes.
- 14. Student responses to test items must represent the student's own independent and unaided thinking and must not be read, reviewed, or changed during or after testing. Cueing or assisting a student during testing will be considered a breach of security.
- 15. Students are not allowed to use scratch paper **except for grades 1–2**. The use of scratch paper is considered a breach of security.
- 16. Students cannot have any materials (e.g., books, magazines, newspapers, homework) except testing materials during the testing sessions.

- 17. No electronic devices with audio/video recording and/or photographic capabilities shall be accessible at any time during test administration. Other electronic equipment that allows for communication among students shall not be accessible at any time during test administration (e.g., cell phone, iPod, MP3 player).
- 18. During the test administration, Test Administrators should continually monitor the testing process by moving unobtrusively about the room. The Test Administrator is to devote total attention to the students being tested and not work on other things. Test Administrators shall not access computers or other electronic equipment during the assessment.
- 19. All test booklets, used and unused, and all used answer documents shall be inventoried subsequent to testing and returned to the testing company in the prescribed manner on the prescribed dates. Failure to return all required testing materials by the required dates is a breach of security. Any test booklets, used answer documents, or used Student Not Tested Forms not returned by the district on the dates required shall be reported to the ADE Office of Student Assessment.
- 20. All known violations of the Arkansas Department of Education security regulations shall be reported in writing, signed by the reporter, and addressed to the ADE Office of Student Assessment. All security violations shall be investigated by the state.

#### **Test Security Procedures**

Shrink-wrapped secure materials may leave the district's secure location no more than five (5) school days before the first testing session. However, it is strongly recommended that materials not leave the district's secure location more than three (3) school days before the first testing session, unless the size of the district absolutely necessitates more time for distribution. The test booklets for the Mid-Year Biology End-of-Course Examination are secure materials.

Security ID numbers have been assigned to and printed on all test booklets. Test booklets are shrink-wrapped with a label that indicates the security ID numbers of the documents enclosed and the quantity included in the package. **Due to security reasons, the shrink-wrapped packages of test booklets may be opened no earlier than one (1) school day before the first day of testing for organizational purposes only.** No one may look inside test booklets for any reason. No test booklets should be distributed to Test Administrators until the first day of testing.

During each testing session, students must use the same test booklet and answer document given to them at the beginning of testing. In the answer documents, students will mark/write their responses. The test booklet and answer document for each student must be kept together throughout **all** sessions. Therefore, it is strongly advised that students be tested in the same group each day.

No part of the Mid-Year Biology End-of-Course Examination may be downloaded into any assistive device.

Maintaining test security is a very serious responsibility and there are security risks involved in this situation. A breach of security is one of the reasons for loss of license in the state of Arkansas.

Keep all test materials stored in a securely locked location. School Test Coordinators and Test Administrators should also be instructed to monitor test materials at all times and to store them in a securely locked place when not in use. This includes securing materials at the close of each day of the testing sessions.

#### **TEST SECURITY AFFIDAVITS**

District Superintendents, District Test Coordinators, School Principals, School Test Coordinators, and Test Administrators shall sign affidavits regarding the security of test materials. There are three (3) types of affidavits as follows:

Affidavit 1—District Level Test Security Form. The district-level affidavit needs to be signed by the District Superintendent and the District Test Coordinator. One (1) Affidavit 1 needs to be signed in the district.

Affidavit 2—School Level Test Security Form. The school-level affidavit needs to be signed by the School Test Coordinator and School Principal. One (1) Affidavit 2 needs to be signed in the school.

Affidavit 3—Test Administrator Security Form. The Test Administrator affidavit contains space for the signatures of five (5) Test Administrators.

Affidavits are scannable documents which may not be copied for distribution. Districts will receive one (1) copy of the District Level Test Security Form (Affidavit 1) and schools will receive one (1) copy of the School Level Test Security Form (Affidavit 2) and copies of the Test Administrator Security Form (Affidavit 3) pre-printed with school and district information. Additional blank Affidavits 2 and 3 will also be provided to the district for distribution to the schools, as needed.

If any of the pre-printed information is incorrect, the affidavit cannot be used and a blank affidavit must be obtained from the District Test Coordinator. If additional forms are required in the district, the District Test Coordinator should follow the ordering instructions on page 25 of this manual.

Affidavits may not be copied or stapled (except for district or school record keeping). When returning materials to Questar, all used affidavits must be paper-banded together. Affidavit Waiver Forms for Providing an Approved Accommodation must be paper-banded together and placed under the bundled affidavits and on top of the scoreable materials.

All completed and signed affidavits must be returned with the scoreable materials according to instructions provided in this manual. The District Test Coordinator should make a copy of the completed affidavits for district records.

#### **Test Booklet Security Form**

Schools with students participating in the Mid-Year Biology End-of-Course Examination will receive a Test Booklet Security Form for each course. The forms must be used to distribute test booklets to Test Administrators and to account for all test booklets, daily, during and after testing. Make as many copies of the forms as needed to sign secure test booklets out to and in from Test Administrators. Space is provided on the form to enter the range of test booklet security ID numbers assigned to each Test Administrator. Each Test Administrator must initial in the "Out" column under "Test Booklet Receipt and Return" when the test booklets are distributed, and the School Test Coordinator must initial the "In" column when they are returned and counted **each day** after testing. The security forms shall be used in tracking test booklets returned by each Test Administrator. Careful attention to completing the Test Booklet Security Forms will minimize lost test booklets. Separate Test Booklet Security Forms are to be returned with the appropriate nonscoreable shipment according to the instructions provided in this manual. District Test Coordinators must make a copy of the completed Test Booklet Security Forms for district records.

#### TRANSFERRING MATERIALS FROM DISTRICT TO DISTRICT

It is critical that materials be inventoried as soon as they are received so that additional materials can be ordered if necessary. However, there may be situations when ordering materials in time for testing is not possible. In an emergency, materials may be transferred from one district to another.

If secure materials (test booklets) are transferred from one district to another, the District Test Coordinator must complete and fax the Secure Material Transfer Form to the ADE Office of Student Assessment **and** to Questar (see sample in Appendix F). The District Test Coordinator must follow all instructions on the form to ensure that test security is maintained. Additionally, districts must note the transfer on the appropriate Test Booklet Security Form.

The transfer of secure materials must be handled by someone **currently** licensed by the ADE as an Arkansas teacher or administrator. Transfer of secure materials must be done either by hand delivering them or by a method that is trackable (FedEx or UPS). Be sure to keep all paperwork related to the shipment. **District Test Coordinators must call the ADE Office of Student Assessment for instructions regarding the transfer of a used answer document for any student moving from one district to another during testing.** 

Non-secure materials, including **unused/blank** answer documents, manuals, Parent Notification Pamphlets, etc., may be transferred to another district without documentation and without contacting Questar or the ADE.

#### MATERIALS PROHIBITED DURING TEST ADMINISTRATION

Students cannot have any materials (e.g., books, magazines, newspapers, homework) except testing materials during the testing sessions. If students finish a session early, they may review only the current session test answers and then sit quietly until the session ends.

Scratch Paper—Students may write in their test booklets. No scratch paper may be provided (the use of scratch paper is a breach of security). However, students may use blank spaces in the test booklets to do scratch work. For open-response items, students must show all of their work in the spaces provided in the answer documents. Any work recorded in the test booklets will NOT be scored. Only work recorded with a No. 2 pencil in the answer documents will be scored.

**Electronic Devices**—No electronic devices with photographic capability shall be accessible at any time during test administration [Arkansas Code 6-18-502(b)]. Other electronic equipment that allows for communication among students shall not be accessible at any time during test administration (e.g., cell phone, iPod, MP3 player).

Food and Drink—During testing sessions, no food or drink is allowed in the testing area.

**Highlighters**—Highlighters may be used on the test booklets **only**. **No** highlighters may be used on the answer documents.

**Ink Pens/Felt-Tip Markers**—Ink pens and felt-tip markers must **not** be used on answer documents. **Use a No. 2 pencil only.** Golf, mechanical, or any pencil that is not a No. 2 pencil, including No. 2.5 pencils, may not be used. Responses may not be captured if any writing instrument other than a No. 2 pencil is used.

#### **TESTING ENVIRONMENT**

The test should be administered in an area with comfortable seats, good lighting and ventilation, and freedom from noise and interruptions. Smooth, hard writing surfaces and adequate workspace are also important. The physical conditions should be conducive to concentration. Students should be seated in such a way that they will not be tempted to look at each other's test materials. Students cannot have any materials (e.g., books, magazines, newspapers, homework) except testing materials during testing sessions.

#### **Assigning Test Materials to Students**

During each testing session, students must use the same test booklet and answer document given to them at the beginning of testing for each of the subsequent testing sessions. The test booklet and answer document for each student must be kept together throughout **all** sessions. Therefore, it is strongly advised that students be tested in the same group each day.

Students should write their first and last names on the front covers of their test booklets on the first day of testing.

#### **MONITORING STUDENTS DURING TESTING SESSIONS**

You may not cue or aid any student in answering or understanding any test questions. (You may, however, clarify the demographic information.) Therefore, be sure that students clearly understand all of the directions before testing begins. Also, test security guidelines and student confidentiality dictate that student responses to test questions may not be read or reviewed at any time.

Note: Students with an approved RST accommodation may have test items read verbatim.

During each session, the Test Administrator should circulate around the room to see that students are using the correct session of the test booklet and answer document. This process will be referred to in the procedures as *Circulate and Check*. The session identifier, which is the first letter of the subject followed by the number of the session (e.g., A1), is printed in large type on the answer document to make it easier to see if a student is answering on the correct page.

No electronic devices with photographic capability shall be accessible at any time during test administration [Arkansas Code 6-18-502(b)]. Other electronic equipment that allows for communication among students shall not be accessible at any time during test administration (e.g., cell phone, iPod, MP3 player).

#### ALERTS

Student responses are confidential with scorers seeing only an answer document identification number when scoring an open-response item or essay topic. However, there is an approved alert process in place for any response that is disturbing or indicates some administrative irregularity (e.g., any potential danger to the student or others, illegal activity, cheating, breach of test security). In the case of an alert situation, Questar will notify the ADE Office of Student Assessment who will notify the Superintendent. In these cases, the Arkansas Department of Education and the Superintendent constantly maintain student confidentiality.

#### TESTING SESSION GUIDELINES AND SCHEDULE

District Test Coordinators are responsible for designating **the time at which all students in Biology will be tested at all schools in the district**. The testing schedule for the Mid-Year Biology End-of-Course Examination must be provided to School Test Coordinators.

It is recommended that the test be administered in the morning. The test administration should not be scheduled after an athletic event, assembly, or class outing. All test schedules should be checked with the appropriate school officials to be sure that the administration of the test is not interrupted.

#### Session Time Limits

The Mid-Year Biology End-of-Course Examination is a timed test. Each session must be administered in the times specified. Allow time at the beginning of each session to present directions and other information to the students. For each session, refer to the amount of time shown in the table on the following page. **Early testing constitutes a breach in test security.** 

The Mid-Year Biology End-of-Course Examination will consist of one form.

Sessions should not end before the scheduled time. If students finish the testing session early, they may review their work only for that same session; they cannot work on a previous session or on a session not yet administered. Extended testing time is an allowable accommodation for Special Education, 504, and LEP students, if stated in their IEP, 504 Plan, or LPAC Plan, respectively, and used on a regular basis in the classroom.

DAY	SUBJECT	SESSION	NUMBER OF ITEMS	TESTING MIN- UTES
TuesdayJanuary 20, 2015	_	Student Demographic Information	15	
	Biology	B1	30 multiple-choice items	45 + directions
		B2	3 open-response items	45 + directions
WednesdayJanuary 21, 2015Biology	Diology	B3	30 multiple-choice items	45 + directions
	ыоюду	B4	2 open-response items	30 + directions

The tests must be administered on the scheduled dates shown above. No portion of the test may be given early.

#### **Breaks between Sessions**

It is recommended that students be allowed at least a 15-minute break after Sessions B1 and B3 of the Biology examination. Lunch and other breaks can be added to the schedule between sessions. Testing sessions must be completed at the conclusion of the school day.

#### **INTERRUPTION OF TESTING SESSIONS**

Circumstances over which you have no control (e.g., power failures, fire drills, severe weather conditions) may disturb the students during testing. If an interruption occurs during a testing session, Test Administrators are instructed to collect the student test materials and place them in the designated secure location. The District Test Coordinator must be notified of the interruption and must then call the ADE Office of Student Assessment at 501-682-4558 for instructions prior to resuming testing. Interruptions should not reduce the total amount of time students are given to complete the test questions. If an interruption occurs, Test Administrators should note the time remaining in the testing session.

#### MAKE-UP TESTING SESSIONS

Make-up testing sessions may be scheduled for any day after the initial administration. However, all make-up testing **must be completed no later than Monday, January 26, 2015** for Biology. Every attempt should be made to administer make-up tests to students who were absent during original testing sessions.

#### Completing the "Teacher Use Only" Box

The "Teacher Use Only" box on the front cover of the answer document should be completed after all testing is done. The Preliminary Demographic Verification Roster and student label include Monitored Former LEP status, Free and/or Reduced Lunch status, Gifted and Talented status, and LEP status as appropriate for the student. These sections do not need to be coded if a student label is used. If any of the information for the student is not correct on the Preliminary Demographic Verification Roster, the information must be updated in eSchoolPLUS by the Friday prior to testing. If a student label is not provided, enter and grid all of the information for that student.

Only the School Test Coordinator and/or the person authorized in the agreement signed by the school with Child Nutrition can code the section for students eligible for Free and/or Reduced Lunch. This information must be filled out after testing is completed. (Refer to Commissioner's Memo #FIN-09-041; the contact person is Sheila Chastain at 501-324-9502.) As part of the preparations for testing, arrangements need to be made with the authorized person to code the Free and/or Reduced Lunch section on answer documents after testing is completed.

Information requested in the "Teacher Use Only" box must be completed correctly as applicable to each student. Coding of student information cannot be changed after answer documents are sent to Questar. See Appendix D for more information on coding the "Teacher Use Only" box.

#### **DISTRICT TEST COORDINATOR RESPONSIBILITIES**

The District Test Coordinator should be familiar with the entire contents of this manual and the Mid-Year Biology End-of-Course Test Administration Manual. It is the District Test Coordinator's responsibility to

- inventory all materials immediately upon receipt;
- provide a specific testing schedule to all schools;
- distribute testing materials to schools;
- provide training to district personnel as required by law;
- ensure that an accurate count of all materials assigned to each School Test Coordinator is kept at all times;
- maintain and supervise the security of all test materials before, during, and after testing;
- collect affidavits (Test Security Affidavit 3 shall be signed by all Test Administrators);
- monitor test administration;
- collect all test materials from School Test Coordinators after testing; and
- package all materials for return to Questar.

A Checklist for District Test Coordinators is provided on pages 32–34. The checklist covers only the major steps in the materials receipt and return processes and should **not** be used as a substitute for reading all of the instructions in this manual.

#### **INVENTORYING MATERIALS**

It is the District Test Coordinator's responsibility to inventory the district and school materials immediately upon receipt of each shipment. If there is a discrepancy between the shipping inventory documents and the materials, contact Questar's Arkansas Customer Service at ARCustomerSupport@QuestarAI.com or by phone at 800-643-8547. **The District Test Coordinator is responsible for reporting any discrepancies or irregularities.** 

#### **Non-secure Materials Shipments**

Check the quantity and type of district materials received against quantities listed on the shipping inventory documents. Distribute the boxes of school materials to School Test Coordinators as soon as possible after receipt. The contents of the school boxes should also be inventoried as soon as possible, whether it is done by the District Test Coordinator, the School Test Coordinator, or jointly. Verify that the quantities specified on each school's shipping inventory documents will be sufficient for their needs. If you are missing materials or need additional materials, they may be ordered through Questar's ServicePoint website. A Quick Reference Guide with instructions for placing orders through ServicePoint is provided in Appendix E of this manual. Questar will also accept additional material orders by phone, e-mail, and fax (see Appendix F for an Additional Materials Order Form).

All of the forms and labels you will need to return test materials to Questar are packaged separately in plastic bags by return shipment type. When you have checked to make sure you have all of the required return forms and labels, put them back in the separate bags until needed after testing is completed. It is important to keep the return materials in their separate bags to avoid returning materials to Questar with incorrect UPS labels or Questar Return Labels.

The district shipment includes the paper bands that need to be distributed to schools. Your shipment also includes one copy of the District Level Test Security Form. See page 19 of this manual for more information about the affidavits.

#### **Secure Materials Shipments**

Check quantities of materials shipped for the district and school against the quantities specified on the shipping inventory documents. Please use either the Box Content List, Shipment Summary List, or Secure Materials Report to confirm the test booklet security ID numbers.

Large Print and Braille test booklets are included only if they were ordered for schools by the district. These accommodated test booklets will be provided in the school box for distribution within schools for which they were ordered.

Be sure to save all of the boxes in which your materials were received to use for returning test materials to Questar; instruct School Test Coordinators to do the same.

#### **DISTRIBUTING MATERIALS**

Secure test materials may be distributed to School Test Coordinators **no earlier** than three (3) school days prior to testing (if the size of the district necessitates more time for distribution, materials may be distributed no more than five (5) school days before testing). School Test Coordinators should receive all materials for their school in the original boxes. The District Test Coordinator should inventory the school materials with each School Test Coordinator. This will ensure that materials received by the school have been accounted for and will eliminate the need for the School Test Coordinator to report discrepancies **after** receiving materials from the District Test Coordinator. Check quantities and materials in each school's box(es) against the items listed on the school shipping inventory documents. After the inventory for each school is complete, make one copy of each school's shipping inventory documents for district records and return the originals to Box 1 of the school box(es).

All test booklets have been sequentially numbered and shrink-wrapped for security purposes. The shrink-wrapped school packages have labels that specify the security ID number range of the documents enclosed. **Due to security reasons, the shrink-wrapped packages of test booklets may be opened no earlier than one (1) school day before the first day of testing for organizational purposes only.** No one may look inside test booklets for any reason. No test booklets should be distributed to Test Administrators until the first day of testing. Maintaining test security is a very serious responsibility and there are security risks involved in this situation. A breach of security or a testing impropriety can result in loss of license in the state of Arkansas.

If quantities or security ID numbers do not match the Secure Materials Report or shipping inventory documents, call Arkansas Customer Service immediately at 800-643-8547. The District Test Coordinator is responsible for reporting any discrepancies.

#### **Requesting Additional Materials**

The District Test Coordinator must inventory and distribute materials to all schools before requesting additional materials. After all materials have been distributed and an inventory has been done with each School Test Coordinator, make one request for additional materials for the entire district, should this be necessary. Additional materials may be ordered by

- ServicePoint (see ServicePoint Quick Reference Guide provided in Appendix E of this manual);
- faxing the Additional Materials Order Form (Appendix F) to Arkansas Customer Service at 866-688-0419; or
- contacting Questar's Customer Service at ARCustomerSupport@QuestarAI.com or 800-643-8547.
- Note: After January 13, 2015 orders for testing materials may only be placed through Arkansas Customer Service via fax, phone, or e-mail. ServicePoint is only available for ordering additional materials more than five (5) business days before the beginning of the administration window. Overnight shipments will not be available for additional orders.

#### **Reporting Missing Test Booklets or Incorrect Test Booklet Security Numbers**

If, after opening a package of test booklets, no earlier than one (1) school day before the first day of testing, a School Test Coordinator discovers a missing test booklet or an incorrect security ID number, the District Test Coordinator should be notified immediately. The District Test Coordinator must then contact Questar at 800-643-8547 and the ADE Office of Student Assessment at 501-682-4558 to inform them of the situation. The District Test Coordinator/School Test Coordinator should document missing test booklets on the Test Booklet Security Form.

#### **D**UTIES DURING TESTING

The District Test Coordinator should be available to answer questions and resolve problems during the testing sessions. If there are any problems with test materials, call Questar at 800-643-8547 to report the situation. If there is a problem with test administration or test policy issues, contact the ADE Office of Student Assessment at 501-682-4558. A call to the ADE Office of Student Assessment to verify procedures is better than an error that results in a test investigation.

#### **GENERAL PROCEDURES FOR RETURNING TEST MATERIALS**

After testing, inventory all materials returned from each school. During the inventory process, complete the associated documentation to be returned with each type of material. The following pages of this manual provide instructions for returning materials to Questar. Please read the instructions carefully to make sure you are completing and returning all required forms, materials are correctly organized, and materials are being returned within the prescribed time. You must use the appropriate UPS labels and Questar Return Labels.

You may return scoreable materials and nonscoreable materials at the same time, but they must be returned by the date(s) provided within the manual, and they **must be boxed separately** with the **appropriate UPS** and Questar return labels. Two different colors of labels are provided for the return of materials—make sure the correct label is used for each shipment. Materials are sorted at the scoring facility according to the color of the label on the box. **Returning used answer documents in a box with an incorrect label may cause a substantial delay in processing and scoring them.** 

The shipments returned to Questar will be

- Biology Scoreable Materials
- Biology Nonscoreable Materials

There are three major steps involved in returning testing materials:

- 1. Inventory and organize all testing materials returned by School Test Coordinators and check and complete all required forms.
- 2. Package used answer documents and related forms and arrange for the pick-up of the Scoreable Materials Return Shipments.
- 3. Package all test booklets (used and unused), including Large Print and Braille test booklets and related forms, and arrange for the pick-up of the Nonscoreable Materials Return Shipments.

#### SCOREABLE MATERIALS FORMS FOR RETURN

The following forms must be completed and returned with the answer documents.

#### **Classroom/Group Information Sheet**

The use of Classroom/Group Information Sheets is **mandatory**. Each school **must** complete at least one Classroom/Group Information Sheet. School Test Coordinators have been instructed to complete Classroom/Group Information Sheets for individual classes/groups within their school, place them on **top** of the appropriate sets of **used**\* answer documents, and paper-band them together.

Check each Classroom/Group Information Sheet to ensure that it has been correctly completed. Count the answer documents associated with each Classroom/Group Information Sheet and verify the quantity with the count coded in box 5 on the Classroom/Group Information Sheet. Keep the Classroom/Group Information Sheet on top of the corresponding set of classroom/group-level **used**\* answer documents under the paper band. Then band all classroom sets of **used**\* answer documents together with the School/Course Header Sheet on top. See the diagram provided on the following page.

#### **School/Course Header Sheet**

The School Test Coordinators have been instructed to complete the School/Course Header Sheet as appropriate for their school, place it on top of the Student Not Tested Forms and **used**\* answer documents, and paper-band them together. Check each School/Course Header Sheet to ensure that it has been correctly completed. Verify that the name and number of answer documents of each classroom/group is included on the School/Course Header Sheet and that the number of Student Not Tested Forms is included in box 4. The total in box 4 should include the number of Student Not Tested Forms returned and **not** the number of student labels. Keep the School/Course Header Sheet on **top** of the corresponding **used**\* answer documents, including used Student Not Tested Forms, under the paper band. See the diagram provided on the following page.

#### **District Scoreable Materials Transmittal Form**

When using the School/Course Header Sheet(s), make a checkmark on the appropriate District Scoreable Materials Transmittal Form next to each school returning scoreable materials, including Student Not Tested Forms. After completing the District Scoreable Materials Transmittal Form, sign your name at the bottom.

#### **Test Security Affidavits**

Each District Superintendent, District Test Coordinator, School Test Coordinator, School Principal, and Test Administrator **must** sign affidavits regarding test security after completing the test administration. An Affidavit 1 and an Affidavit 2, must be returned for each district and school. A separate Affidavit 3 must be returned for each school in which tests were administered. Affidavits may not be photocopied or stapled except for district or school record keeping. If additional copies of the affidavits are needed, contact Questar's Arkansas Customer Service at ARCustomerSupport@QuestarAI.com or by phone at 800-643-8547. Make sure that all affidavits have been completed, signed, and returned to you. All completed affidavits for the district should be copied for district record keeping, paper-banded together, and placed on top of Box 1 of the Scoreable Materials Return Shipment. See page 19 of this manual for more detailed information about the affidavits.

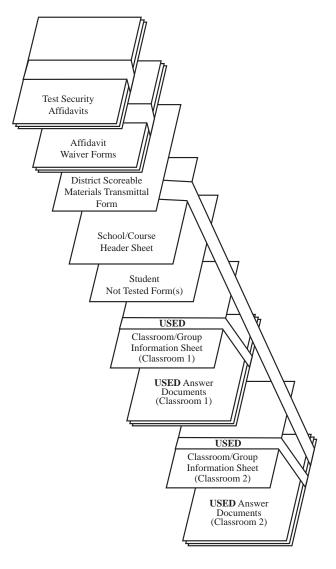
<sup>\*</sup>Used answer documents include those for Students NOT Tested.

#### PACKAGING THE SCOREABLE MATERIALS RETURN SHIPMENT

The Biology Scoreable Materials Return Shipment must be completed and ready for pick-up by **January** 28, 2015.

All scoreable materials should be returned to Questar as directed, **including answer documents for students not tested** and Student Not Tested Forms. Any blank UNUSED answer documents with student labels or demographic information on them (and without a "Student NOT Tested" reason bubbled) WILL BE SCORED. Separate the **used**\* answer documents and Student Not Tested Forms from the test booklets and unused answer documents. Place the District Scoreable Materials Transmittal Form(s) on **top** of the **used**\* answer documents and Student Not Tested Forms in Box 1.

Package used Student Not Tested Forms, used\* answer documents, Test Security Affidavits, Affidavit Waiver Forms, and the District Scoreable Materials Transmittal Form for the entire district in the original boxes in the order shown.



<sup>\*</sup>Used answer documents include those for Students NOT Tested.

Prepare to ship the scoreable materials as follows:

- Package materials for return to Questar.
- Do **not** return nonscoreable materials in the same box as scoreable materials. Scoreable materials returned with nonscoreable materials is a procedural testing impropriety and may not be scored due to reporting timeline requirements.
- Seal the boxes securely with heavy-duty tape.
- Place one UPS label from the appropriate return kit on each box.
- Place one "Questar Return Shipping Label for Scoreable Materials" (YELLOW for Biology) on each box.
- In the lower left corner of each label, write the number of the box and the total number of boxes of scoreable materials you are shipping. For example: *Box 1 of 3, Box 2 of 3, Box 3 of 3*. If you are shipping only one box, write *Box 1 of 1*. Do **not** include the number of boxes of nonscoreable materials in the total for the number of boxes of scoreable materials.
- Make arrangements with UPS for package pick-up. Please be aware that UPS may not be able to pick up the packages until the **following** business day.

## Note: All responses in Large Print and Braille test booklets must be transcribed into student answer documents for inclusion in this shipment.

#### Arranging for the Pick-up of the Scoreable Materials Return Shipments

Scoreable materials must be returned to Questar via UPS. UPS labels are provided in the Scoreable Materials Return Kits. Questar is responsible for all shipping costs; however, it is the District Test Coordinator's responsibility to make shipping arrangements with UPS.

### Specific return instructions for the scoreable materials and the materials needed for shipping them to Questar are provided in the Scoreable Materials Return Kits.

It is essential to keep records of the shipments. Keep the "Return Service Customer Receipt" portion of each UPS label you use to return scoreable materials.

After the scoreable materials have been picked up by UPS, the District Superintendent or District Test Coordinator must notify Questar by completing the scoreable materials return verification information on ServicePoint (a Quick Reference Guide is provided in Appendix E of this manual). Return Verification Forms are no longer being provided in the return kits and as such, cannot be faxed as part of the return verification process.

#### NONSCOREABLE MATERIALS FORMS FOR RETURN

#### **Test Booklet Security Forms**

All test booklets (used and unused) including Large Print and Braille test booklets must be returned to Questar. It is the District Test Coordinator's responsibility to verify that all test booklets (used and unused) have been returned to the district from the schools. Also, the District Test Coordinator must verify that they are in sequential order. School Test Coordinators and Test Administrators have been instructed to order test booklets sequentially before returning them to the District Test Coordinator.

The District Test Coordinator must verify that the Test Booklet Security Forms have been completed and initialed. After making a copy for district record keeping, paper-band the security forms with the test booklets, as appropriate. Any missing test booklets must be documented on the appropriate Test Booklet Security Form, and a separate letter of explanation **must** be attached. Do **not** write the explanation on the Test Booklet Security Form. This missing test booklet information must be sent to Questar with the test booklets. At the completion of check-in, Questar will report missing materials to the Arkansas Department of Education. Return the Test Booklet Security Forms with the test booklets. Do **not** return Test Booklet Security Forms with answer documents or affidavits.

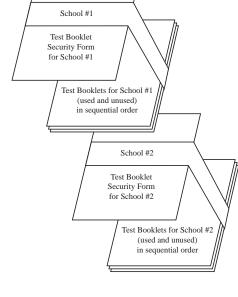
# PACKAGING THE NONSCOREABLE MATERIALS RETURN SHIPMENT

The Biology Nonscoreable Materials Return Shipment must be completed and ready for pick-up on **January 29, 2015**. For each school, make sure the Test Booklet Security Form is on top of the test booklets in the nonscoreable shipment. Nonscoreable materials and scoreable materials may be returned on the same date; however, they must be packaged and returned in separate boxes. Scoreable materials returned with nonscoreable materials is a procedural testing impropriety and may not be scored due to reporting timeline requirements.

Package the nonscoreable materials, in the original boxes in the order shown. Please use the district box for returns, if necessary. Large Print and Braille test booklets must be returned in this shipment. Large Print test booklets may be folded to fit in the boxes.

Prepare to ship the nonscoreable materials as follows:

- Package materials for return to Questar.
- Do **not** return scoreable materials in the same box as nonscoreable materials.
- Seal the boxes securely with heavy-duty tape.
- Place one UPS label from the appropriate return kit on each box.
- Place one "Questar Return Shipping Label for Nonscoreable Materials" (**BLUE** for Biology) on each box.
- In the lower left corner of each label, write the number of the box and the total number of boxes of nonscoreable materials you are shipping. For example: *Box 1 of 3, Box 2 of 3, Box 3 of 3.* If you are shipping only one box, write *Box 1 of 1.* Do **not** include the number of boxes of scoreable materials in the total for the number of boxes of nonscoreable materials.
- Make arrangements with UPS for package pick-up. Please be aware that UPS may not be able to pick up the packages until the **following** business day.



#### Arranging for the Pick-up of the Nonscoreable Materials Return Shipments

All test booklets and associated materials must be returned to Questar via UPS. UPS labels have been provided in the Nonscoreable Materials Return Kit. Questar is responsible for all shipping costs; however, it is the District Test Coordinator's responsibility to make shipping arrangements with UPS.

# Specific return instructions for the nonscoreable materials and the materials needed for shipping them to Questar are provided in the Nonscoreable Materials Return Kits.

It is essential to keep records of the shipments. Keep the "Return Service Customer Receipt" portion of each UPS label used to return nonscoreable materials.

After the nonscoreable materials have been picked up by UPS, the District Superintendent or District Test Coordinator must notify Questar by completing the nonscoreable materials return verification information on ServicePoint (a Quick Reference Guide is provided in Appendix E of this manual).

# GENERAL

- \_\_\_\_\_ Read this District and School Test Coordinators' Manual in its entirety.
- \_\_\_\_\_ Read the Mid-Year Biology End-of-Course Test Administration Manual to familiarize yourself with all procedures.
- \_\_\_\_\_ Save all of the boxes in which your materials were received to use to return test materials to Questar; instruct School Test Coordinators to do the same.
- \_\_\_\_\_ Be available on testing days to answer questions and resolve problems.

# **RECEIPT OF MATERIALS**

#### **Non-secure Materials Shipment**

- Verify that you have received all boxes of materials for all schools that will be administering the Mid-Year Biology End-of-Course Examination according to the number of boxes indicated on the school labels or the shipping inventory documents.
- Inventory and Distribute materials according to the instructions in this manual. The district and school shipping inventory documents provide the quantities of materials shipped. Keep the return forms and labels in the separate bags until needed after testing.
- \_\_\_\_\_ Distribute paper bands to each school.
- Keep track of additional materials needed for each school so that you can make one request for the entire district (see page 25 for instructions and Appendix F for the Additional Materials Order Form).
- \_\_\_\_\_ Determine if each school is receiving a sufficient amount of student test materials. Refer to the instructions on page 25 for ordering additional materials, if needed.
- Implement procedures to ensure that the information contained on the Preliminary Demographic Verification Rosters is correct for each student. If any information is not correct, it must be updated in eSchoolPLUS by the Friday prior to testing.

#### **Secure Materials Shipment**

- Verify that you have received all boxes of materials for all schools that will be administering the Mid-Year Biology End-of-Course Examination according to the number of boxes indicated on the school labels or the shipping inventory documents.
- \_\_\_\_\_ Inventory district materials according to the instructions provided in this manual.
- Inventory each school's materials with the School Test Coordinator. Make a copy of each school's shipping inventory documents for your district records.
- Keep track of additional materials needed for each school so that you can make one request for the entire district (see page 25 for instructions and Appendix F for the Additional Materials Order Form).
- Inventory test booklets by using the shipping inventory documents and the label on each shrink-wrapped package. Test booklets should be counted while they are in the shrink-wrapped package. It is recommended that secure materials leave the district's secure location no more than three (3) school days before testing (if the size of the district necessitates more time, test booklets may leave the district no more than five (5) school days before testing). When not being used by students, test booklets must be kept in a securely locked area.

# **RETURN OF TESTING MATERIALS TO QUESTAR**

Inventory all testing materials returned from the schools.

Separate scoreable materials from nonscoreable materials—these must be returned in SEPARATE shipments.

#### **Scoreable Materials**

- Verify that **used**\* answer documents have been separated from **unused** answer documents. Do **not** return **unused** answer documents to Questar. **IMPORTANT:** Any UNUSED answer documents with student labels or demographic information on them (and without a "Student NOT Tested" reason bubbled) WILL BE SCORED.
- \_\_\_\_\_ Verify that all answer documents have been removed from inside of test booklets.
- \_\_\_\_\_ Verify that Student Not Tested Forms have been correctly completed and are included with the scoreable answer documents.
- \_\_\_\_\_ Maintain copies of the completed Student Not Tested Forms for your district records.
- Check that each Classroom/Group Information Sheet has been correctly completed and that no changes have been made to the preprinted information. If changes were made to the preprinted information, a new (blank) header sheet must be completed with the correct information entered and coded. Verify that the number of **used**\* answer documents matches what is coded in box 5 on the Classroom/Group Information Sheet.
- Check that each School/Course Header Sheet has been correctly completed. Verify that the count of Student Not Tested Forms returned under the School/Course Header Sheet is listed in box 4 and that each classroom/group returned under the School/Course Header Sheet is listed with the number of documents noted in box 5.
- \_\_\_\_\_ Verify that each classroom/group returned under the school/course header is listed in box 5.
- \_\_\_\_\_ Make a check mark next to each school that has **used**\* answer documents or Student Not Tested Forms being returned on the District Scoreable Materials Transmittal Form and then sign your name at the bottom.
- Separate Affidavits 2 and 3 from each school's materials. Verify that they have been accurately completed and signed, and that no affidavits are missing.
- Read and sign Affidavit 1—District Level Test Security Form, and verify that the District Superintendent has also signed the form. After making a copy for district record keeping, paper-band Affidavit 1 and all Affidavits 2 and 3 together.
- \_\_\_\_\_ Verify that any Affidavit Waiver Forms for Providing an Approved Accommodation are paper-banded together and placed behind the affidavits.
- Organize all materials **exactly** as shown in the diagrams provided in this manual.
- Package the materials and securely seal boxes with tape. Do **not** put nonscoreable materials in the same box with scoreable materials.

<sup>\*</sup>Used answer documents include those for Students NOT Tested.

# **CHECKLIST FOR DISTRICT TEST COORDINATORS**

- Place a "Return Shipping Label for Scoreable Materials" (**YELLOW** for Biology) on each box. In the lower left corner of the label, write the number of the box and the total number of boxes of scoreable materials you are shipping. For example: *Box 1 of 3*, *Box 2 of 3*, *Box 3 of 3*. If you are shipping only one box, write *Box 1 of 1*. Do **not** include the number of boxes of nonscoreable materials in the total number of boxes of scoreable materials.
- If you do not have a regularly scheduled UPS pick-up, call 877-536-2697 to arrange for the scoreable materials to be picked up. Call one business day **prior** to when you need the scoreable materials picked up.
- \_\_\_\_\_ Keep the "Return Service Customer Receipt" portion of each UPS label used to return scoreable materials.
- \_\_\_\_\_ Enter your return verification information in ServicePoint.

#### **Nonscoreable Materials**

- For each school, verify that the Test Booklet Security Form for each course is on top of the test booklets in the nonscoreable shipment. Make a copy for district records. See the diagram provided in this manual.
- \_\_\_\_\_ Verify that no answer documents are inside of test booklets. If an answer document is found after the scoreable materials shipment has been returned, notify Questar immediately.
- Package test booklets, including Large Print and Braille test booklets, in sequential security ID number order and securely seal boxes with tape. Do not place nonscoreable materials and scoreable materials in the same box. Package nonscoreable materials separately.
- Place a "Return Shipping Label for Nonscoreable Materials" (**BLUE** for Biology) on each box. In the lower left corner of each label, write the box number and the total number of boxes of nonscoreable materials you are shipping. For example: *Box 1 of 3*, *Box 2 of 3*, *Box 3 of 3*. If you are shipping only one box, write *Box 1 of 1*. Do **not** include the number of boxes of scoreable materials in the total number of boxes for nonscoreable materials.
- If you do not have a regularly scheduled UPS pick-up, call 877-536-2697, to arrange for the nonscoreable materials to be picked up. Call one business day **prior** to when you need the nonscoreable materials picked up.
- \_\_\_\_\_ Keep the "Return Service Customer Receipt" portion of each UPS label used to return nonscoreable materials.
- \_\_\_\_\_ Enter your return verification information in ServicePoint.

# Test Administrator Instructions for Returning Test Materials to the School Test Coordinator

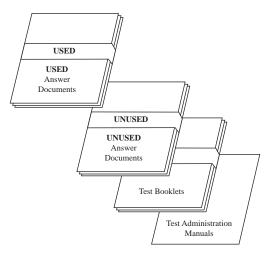
#### Separate and Label Materials

All test materials, both used and unused, must be returned promptly to the School Test Coordinator after testing is completed. Prepare the materials as follows or as directed by your School Test Coordinator:

- A. Answer Documents
  - 1. Separate used answer documents from unused answer documents.
  - 2. Verify that all answer documents have been accounted for.
- B. Test Booklets
  - 1. Organize all test booklets (used and unused together) including Large Print and Braille test booklets in security ID number order with the lowest number on top and the highest number on the bottom.
  - 2. Verify that there are no answer documents inside of test booklets.
  - 3. Verify that all test booklets assigned to you are accounted for.
- C. Test Administration Manual(s)
- D. If assigned by the School Test Coordinator to complete the Student Not Tested Forms, place all Student Not Tested Forms on top of the stack of used answer documents. Maintain copies of the completed Student Not Tested Forms for your district records.

#### **Organize Test Materials**

After Test Administrators return materials to the School Test Coordinator, the School Test Coordinator will organize and inventory all materials from all classes, ensure that no test materials are missing, fill out the appropriate header sheets, verify that all affidavits/affidavit waivers are completed, and return materials to the District Test Coordinator. Stack your materials in the order shown:



# SCHOOL TEST COORDINATOR RESPONSIBILITIES

It is the School Test Coordinator's responsibility to

- appoint Test Administrators and provide training as required by law regarding appropriate administration procedures for the Mid-Year Biology End-of-Course Examination;
- inventory test materials before and after testing;
- distribute test materials to Test Administrators;
- develop a local testing schedule to provide to all schools testing;
- make sure that an accurate count of all materials assigned to each Test Administrator is kept at all times;
- complete the Test Booklet Security Forms as required to track secure test materials;
- maintain and oversee the security of all test materials;
- distribute and collect Test Security Affidavits;
- monitor testing;
- collect all test materials from Test Administrators after testing;
- code information as appropriate in the "Teacher Use Only" box on each answer document once testing is completed, or assign a Test Administrator to do so. Make sure you obtain all of the information that will be required; and
- package and return test materials to the District Test Coordinator.

A Checklist for School Test Coordinators is provided on pages 41–43. The checklist covers only the major steps in the materials receipt and return processes and should **not** be used as a substitute for reading all of the instructions in this manual.

# APPOINTING AND TRAINING TEST ADMINISTRATORS

There should be at least one Test Administrator appointed for each group of 25 students. Each Test Administrator is responsible for the security of his/her group's test materials while testing is being conducted.

Whenever possible, the test should be administered by classroom teachers. You may need to contact the School Administrator/School Principal to determine who will act as Test Administrators. Test Administrators must be **currently** licensed by the ADE as Arkansas professional educators, such as teachers, principals, or counselors.

See page 12 of this manual for requirements regarding the training of Test Administrators and Appendix C for a suggested training session agenda.

## **INVENTORYING TEST MATERIALS**

The School Test Coordinator should inventory the materials with the District Test Coordinator for all shipments. Check the quantities and materials in each school box against the items listed on the school shipping inventory documents.

Answer documents are shrink-wrapped for convenience only and may be opened and distributed to facilitate placing of student labels on them if they will be pre-assigned to students (see page 37 for more information about pre-assigning answer documents). All test booklets have been sequentially numbered and shrink-wrapped for security purposes. The shrink-wrapped school packages have labels that specify the security ID number range of documents enclosed. Use the school shipping inventory documents and the label from the shrink-wrapped package to inventory the test booklets; do not open the shrink-wrapped packages of test booklets. Due to security reasons, the shrink-wrapped packages of test booklets may be opened no earlier than one (1) school day before the first day of testing for organizational purposes only. No one may look inside test booklets for any reason. No test booklets should be distributed to Test Administrators until the first day of testing. Maintaining test security is a very serious responsibility and there are security risks involved in this situation. A breach of security is one of the reasons for loss of license in the state of Arkansas.

Inventory testing materials upon receipt. Once the shrink-wrapped package of test booklets is opened, no earlier than one (1) school day before testing begins, the School Test Coordinator should check the test booklets for the security ID numbers and number of booklets in the package. If a test booklet is missing or a security ID number is incorrect, it is the School Test Coordinator's responsibility to contact the District Test Coordinator **immediately**.

# Be sure to save all of the boxes in which your materials were received for use in returning test materials to the District Test Coordinator.

# DISTRIBUTING TEST MATERIALS TO TEST ADMINISTRATORS

Keep the School/Course Header Sheets and Classroom/Group Information Sheets for use after testing is completed and materials have been returned to you. The Test Booklet Security Forms shall be used in tracking test booklets assigned to Test Administrators.

Prior to test administration, each Test Administrator should receive student testing materials and a Test Administration Manual as appropriate for the course for which the Test Administrator is responsible. The Mid-Year Biology End-of-Course Test Administration Manual should be provided to Test Administrators at the training prior to the test administration, if not sooner.

Distribute the secure test booklets to Test Administrators **no earlier than the first day of testing**. The range of test booklets distributed to each Test Administrator must be recorded on the Test Booklet Security Form (see instructions below).

## **PRE-ASSIGNING ANSWER DOCUMENTS**

In order to accommodate the timely and efficient distribution of materials during testing, the answer documents may be pre-assigned to students. The School Test Coordinator and Test Administrators may work jointly to pre-assign answer documents by affixing student labels or by completing the student name and demographic information for students who were not provided a student label. The district, school, and classroom/group name sections on each front cover should also be completed. All information contained on the Preliminary Demographic Verification Rosters must be verified for correctness. If any of the information is incorrect, it must be updated in eSchoolPLUS by the end of the day on the Friday prior to testing (see page 9 of this manual).

If the student's <u>school, grade, State ID number, and/or last name</u> have changed or are incorrect, the student label may not be used and all student demographic information must be bubbled on the student answer document.

The School Test Coordinator and Test Administrators must ensure that each student to be tested has one answer document assigned, and that the pre-assignments coincide with the test administration plan for groups of students. Once this has been completed, the answer documents must be returned to the secure area until the first day of testing.

# COMPLETING THE TEST BOOKLET SECURITY FORMS

Before distributing the test booklets to Test Administrators, the Test Booklet Security Form for the appropriate course must be completed. Make as many copies of the form(s) as needed to sign secure test booklets out to and in from Test Administrators. Directions for completing the Test Booklet Security Form are contained on the form and include the following when distributing test booklets to Test Administrators:

- 1. Verify quantities and the security ID numbers printed on the test booklets against the test booklet ID range printed on the form. Contact the District Test Coordinator **immediately** if any discrepancy is found. Attach documentation of the discrepancy to the Test Booklet Security Form.
- 2. Record the information requested on the form. Enter the ID range assigned to each Test Administrator in the first two columns. Each Test Administrator must initial in the "Out" column under the "Test Booklet Receipt and Return" when the test booklets are distributed, and the School Test Coordinator must initial in the "In" column when they are returned and counted each day after testing.

Retain the Test Booklet Security Form(s) until testing has been completed. Each form will be used to account for the secure materials after testing.

# **D**UTIES DURING TESTING

School Test Coordinators must be available to answer questions and resolve problems during the testing sessions. If there are any problems with test materials, contact your District Test Coordinator.

# COMPLETING FORMS AND ORGANIZING MATERIALS AFTER TESTING

After testing, inventory all materials with each Test Administrator. School Test Coordinators should return the following bundles of materials: **used**\* answer documents (marked USED), unused answer documents (marked UNUSED), and all test booklets. **Unused** answer documents should be returned to the District Test Coordinator but should **not** be included in the counts on the Classroom/Group Information Sheets. Unused answer documents are **not** to be returned to Questar. **Unused** answer documents are those that are **completely** blank. Answer documents on which a "Student NOT Tested" reason is bubbled are to be included with **used**\* answer documents and returned to Questar behind the appropriate Classroom/Group Information Sheet along with the answer documents for students taking the test. Other materials (manuals, shipping inventory documents, etc.) may be destroyed, recycled, or returned to the District Test Coordinator if you are instructed to do so.

#### **Used Answer Documents**

School Test Coordinators must count the **used**\* answer documents, paper-band them together, and mark the paper band with the school name, the count, and the word "**USED**." Verify that this has been done and that the count is accurate.

School Test Coordinators must code information in the "Teacher Use Only" box on the front cover of the answer documents after testing is completed, or assign a designated person to do so. It is the School Test Coordinator's responsibility to thoroughly check all information on the used answer documents. See page 54 for information regarding the requirements for coding the Free and/or Reduced Lunch section. Coding information for all sections in the "Teacher Use Only" box is provided in Appendix D. Check to see that coding was done correctly and erase any stray marks.

#### **Student Not Tested Forms**

Student labels for students not testing should be placed on Student Not Tested Forms with the appropriate reason code entered above each student label. Up to four (4) student labels may be placed on a single form. Student Not Tested Forms are returned in the Scoreable Materials Return Shipment. Place completed Student Not Tested Form(s) under the corresponding School/Course Header Sheet and on top of the Classroom/Group Information Sheet. Maintain copies of the completed Student Not Tested Forms for your district records.

<sup>\*</sup>Used answer documents include those for Students NOT Tested.

#### **Classroom/Group Information Sheets**

At least one (1) Classroom/Group Information Sheet **must** be completed for **each** course tested in the school, even if there is just one testing classroom/group for the course. If you have more than one testing classroom/group of students per course, a Classroom/Group Information Sheet must be completed for each classroom/group. Students can be grouped any way you want them to be; however, the answer documents for all of the students you want grouped together must be placed behind the appropriate Classroom/Group Information Sheet. Please note that the same class names may not be used to identify more than one group for a course within a school. A School/Course Header Sheet must still be completed for each school. The Classroom/Group Information Sheet is **not** a replacement for the School/Course Header Sheet.

Instructions for completing the Classroom/Group Information Sheet are provided on the form itself. Enter and code the number of **used**\* answer documents being returned on a separate Classroom/Group Information Sheet for each classroom/group. The number of answer documents for students not tested must be included in the count of **used**\* answer documents. It is critical that the counts are accurate and are coded correctly. Do **not** include **unused** answer documents in the count. Place a completed Classroom/Group Information Sheet under the paper band on the corresponding stack of **used**\* answer documents for each classroom.

Do **not** make changes to the preprinted information on the form. If the information preprinted for the school is incorrect, obtain a blank Classroom/Group Information Sheet from the District Test Coordinator. When completing a blank header sheet, make sure the LEA number is entered and coded accurately and completely.

#### **School/Course Header Sheets**

One (1) School/Course Header Sheet must be completed for each school at which the Mid-Year Biology Endof-Course Examination was administered and/or Student Not Tested Forms are being returned. List **all** of the classrooms/groups testing in the school and the number of documents returned under each classroom/group name. Make sure to fill out a corresponding Classroom/Group Information Sheet for each classroom/group listed and verify that the names of classes/groups are listed the same on both sheets. Indicate in box 4 how many Student Not Tested Forms are being returned for the school. Place the School/Course Header Sheet under the paper band on top of the corresponding Student Not Tested Forms and/or **used**\* answer documents.

School identification information has been preprinted on the forms. If the information preprinted for the school is incorrect you may obtain a blank School/Course Header Sheet from the District Test Coordinator. When completing a blank header sheet, make sure the LEA number is entered accurately and completely.

#### **Unused Answer Documents**

Band together all **unused** answer documents. Return the bundles to the District Test Coordinator.

#### **Test Booklets**

Test Administrators are instructed to organize all test booklets (used and unused), including Large Print and Braille test booklets in security ID number order. Inventory the test booklets when they are returned to you to make sure all test booklets assigned to a Test Administrator have been returned. **Verify that no answer documents are inside test booklets.** Missing test booklets must be documented and an explanation provided. The District Test Coordinator is required to provide a letter of explanation for each missing test booklet.

<sup>\*</sup>Used answer documents include those for Students NOT Tested.

#### **Test Booklet Security Forms**

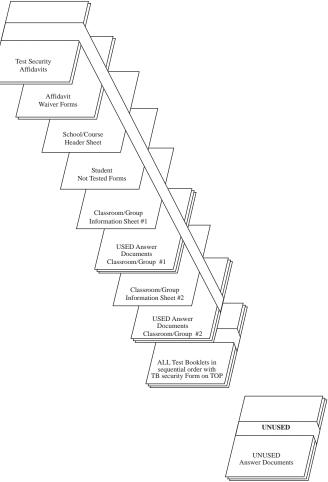
A separate Test Booklet Security Form, with the range of test booklet ID numbers assigned to the school, is provided for each course. Separate Test Booklet Security Forms are provided for Large Print and Braille test booklets. The Test Booklet Security Form provides spaces to enter the ID range assigned to each Test Administrator, for the name of the Test Administrator, and for the Test Administrator and the School Test Coordinator to initial receipt and return of test booklets on each of the testing days. After test booklets have been returned for the final time, they must be inventoried (see above). On the Test Booklet Security Form (for each course), enter the date the booklets are returned to the District Test Coordinator.

#### **Test Security Affidavits**

During the collection of test materials from the Test Administrators, have each Test Administrator read and sign Affidavit 3—Test Administrator Security Form for the appropriate course as marked on the affidavit. One (1) copy of Affidavit 2—School Level Test Security Form must be read and signed by the School Test Coordinator and the School Principal. All signed affidavits are to be returned to the District Test Coordinator. Affidavits may not be copied or stapled except for district or school record keeping.

# PACKAGING MATERIALS FOR RETURN TO THE DISTRICT TEST COORDINATOR

Return your materials to the District Test Coordinator immediately after testing. Materials should be packaged in their original boxes in the order shown below so that you have one stack of materials.



# GENERAL

- \_\_\_\_\_ Read this District and School Test Coordinators' Manual in its entirety.
- Read the Mid-Year Biology End-of-Course Test Administration Manual to familiarize yourself with all procedures.
- \_\_\_\_\_ Appoint Test Administrators currently licensed by the ADE as Arkansas professional educators.
- Be available on testing days to answer questions and resolve problems.

# **RECEIPT OF MATERIALS**

#### **Non-secure Materials Shipment**

- With your District Test Coordinator, inventory all materials against the shipping inventory documents according to the instructions in this manual.
- Check that you have enough of the manuals to provide one for each Test Administrator. If you need more manuals, they may be photocopied or printed off the ADE website.
- \_\_\_\_\_ Distribute the appropriate Test Administration Manual to each Test Administrator when the Non-secure Materials Shipments arrive. Stress to Test Administrators that they **must** read the manual prior to testing.
- \_\_\_\_\_ Verify that you have enough Parent Notification Pamphlets for each student being tested. The ADE suggests that the pamphlets be sent out two weeks prior to testing.
- \_\_\_\_\_ Distribute answer documents to Test Administrators who will be pre-assigning them to students according to the instructions provided in this manual.
- Make sure you have enough Affidavit 3—Test Administrator Security Forms for all Test Administrators to sign. Contact your District Test Coordinator if more forms are needed.
- Verify that information on the Preliminary Demographic Verification Roster is correct, or assign Test Administrators to verify the information. If any student information is incorrect, it must be updated in eSchoolPLUS. See page 9 of this manual for further dates and information.

#### **Secure Materials Shipment**

- With your District Test Coordinator, inventory all materials against the shipping inventory documents according to the instructions in this manual.
- \_\_\_\_\_ Keep the school shipping inventory documents for your records.
- Inventory test booklets by using the shipping inventory documents and the label on each shrink-wrapped package. Test booklets should be counted while they are in the shrink-wrapped package. It is recommended that secure materials leave the district's secure location no more than three (3) school days before testing (if the size of the district necessitates more time, test booklets may leave the district no more than five (5) school days before testing). When not being used by students, test booklets must be kept in a securely locked area.
- \_\_\_\_\_ Make as many copies of the Test Booklet Security Form for each course as needed to check test booklets out to and in from all Test Administrators.
- \_\_\_\_\_ Complete the Test Booklet Security Forms according to the instructions provided in this manual.
- \_\_\_\_\_ Distribute test booklets to Test Administrators no earlier than the first day of testing.
- \_\_\_\_\_ Distribute Large Print and Braille test booklets within schools for which they were ordered, following the same security procedures as for the regular test booklets.

# CHECKING AND PREPARING MATERIALS FOR RETURN TO THE DISTRICT TEST COORDINATOR

- Follow the instructions provided in this manual for completing forms and organizing materials for return to the District Test Coordinator.
- Inventory all secure test materials with each Test Administrator as they return them, and initial the appropriate Test Booklet Security Form indicating test booklets were returned after the final testing session.
- Verify that **all** secure materials assigned to each Test Administrator have been returned and are in security ID number order with the lowest number on top and the highest number on the bottom.
- Document any missing test booklets with a detailed letter of explanation. Attach the letter(s) to the appropriate Test Booklet Security Form.
- \_\_\_\_\_ Have each Test Administrator read and sign Affidavit 3—Test Administrator Security Form.
- Code information as appropriate in the "Teacher Use Only" box on each answer document after testing is completed, or designate a person to do so.
- Confirm that each Test Administrator who provided the reading, transcribing, and/or recording accommodation has completed an Affidavit Waiver Form.
- Confirm that Test Administrators followed the procedures in the Test Administration Manual for checking student answer documents and that the "Teacher Use Only" box has been properly completed.
- Verify that **used**\* answer documents have been separated from unused answer documents and are returned in the Scoreable Materials Return Shipment. (Note: Answer documents on which a "Student NOT Tested" reason is bubbled are considered **used**\* and are to be included in the Scoreable Materials Shipment. All answer documents, including blanks, returned to the scoring facility **will** be scanned and reported.)
- Complete Classroom/Group Information Sheets according to the instructions provided in this manual.
- Place the Classroom/Group Information Sheet on top of the corresponding classroom's **used\*** answer documents and reband them.
- \_\_\_\_\_ Verify that the course coded on the Classroom/Group Information Sheet matches the answer documents.
- \_\_\_\_\_ Verify that the number of **used**\* answer documents behind each Classroom/Group Information Sheet is accurately entered and gridded in box 5.
- Complete a School/Course Header Sheet for each course tested at your school according to the instructions provided in this manual.
- Place the School/Course Header Sheet on the top of the appropriate Student Not Tested Forms and **used**\* answer documents. Student Not Tested Forms should be placed under the School/Course Header Sheet but not under a Classroom/Group Information Sheet.
- \_\_\_\_\_ Verify that the classroom/group names and the counts on the Classroom/Group Information Sheets match the School/Course Header Sheet exactly.
- \_\_\_\_\_ Verify that each classroom/group returned under the School/Course Header Sheet is listed for the appropriate course.
- Verify that all Student Not Tested Forms have been filled out correctly and completely and that the number of forms submitted is marked on the School/Course Header Sheet. Maintain copies of the completed Student Not Tested Forms for your district records.
- Band together all **used**\* answer documents and **used** Student Not Tested Forms with the appropriate headers.

<sup>\*</sup>Used answer documents include those for Students NOT Tested.

- Organize all test booklets (used and unused) in the school in sequential security ID number order with the lowest number on the top and the highest number on the bottom.
- Verify that no answer documents are inside test booklets and band the test booklets together.
- Enter the date materials are returned to the District Test Coordinator on the Test Booklet Security Form(s).
- \_\_\_\_\_ Place the appropriate Test Booklet Security Form on top of the test booklets.
- \_\_\_\_\_ Read and sign a separate Affidavit 2—School Level Test Security Form and verify that the School Principal has also signed the form.
- Place the Test Security Affidavits and Affidavit Waiver Forms (if any) on top of the School/Course Header Sheet. Band all materials together.
- \_\_\_\_\_ Verify that materials are organized and banded exactly as shown in the diagrams in this manual.
- \_\_\_\_\_ Return all materials to your District Test Coordinator.

# APPENDICES

# **ACCOMMODATIONS FOR TESTING**

Testing accommodations may be made for students for whom standardized conditions are not appropriate but for whom the testing experience would be beneficial. Students may access any state-approved accommodations listed in their Individualized Education Programs (IEPs) and used on a regular basis in the classroom. However, IEPs may contain accommodations that are **not** allowed on the test, and these accommodations may **not** be used on the state-mandated testing. Testing accommodations may be made for students identified as disabled pursuant to P.L. 94-142 or for students considered as disabled under Section 504 of the Rehabilitation Act of 1973. Testing accommodations may be made for students identified as LEP as indicated in their Language Assessment Plans.

All accommodations must be administered by an Arkansas teacher or administrator who is <u>currently</u> licensed by the ADE and has been trained in proper test administration procedures for providing allowable accommodations.

Code	Definition		
1 TRAN*	<ul> <li>a teacher transfers answers from the student's test booklet to an answer document</li> <li>This means that the student must write all answers in the test booklet. This must be done in an individual setting. The student may not have extra paper. The teacher is to copy the student's answers into the answer document exactly as the student wrote them.</li> <li>(Note: This accommodation is used with Large Print and Braille test booklets.)</li> </ul>		
2 REC*	a teacher records the student's verbal responses and places them into his/her answer document This means that the teacher writes the student's verbal responses into his/her answer document. This must be done in an individual setting.		
3 SIGN	directions signed for a student with a hearing impairment		
4 PREF	preferential seating (study carrel)		
5 SMGT	small group testing		
6 INT	individual testing		
7 RST*	reading of the science test		
8 MD	magnifying devices		
9 NB	noise buffer		
10 IS	individualized scheduling		

Allowable Special Education Accommodations include, but are not limited to, the following:

\*The Test Administrator will complete the Affidavit Waiver Form.

Code	Definition
11 ET	<b>extended time</b> <b>Important:</b> All testing scheduled for a given day must be completed by the conclusion of that school day.
12 LPT*	Large Print test booklet There are no Large Print answer documents. The student shall write all answers in the test booklet. No scratch paper is permitted. The teacher will transcribe the student's answers into a standard answer document.
13 BT*	<b>Braille test booklet</b> There are no Braille answer documents. The teacher will transcribe the student's answers into a standard answer document.
14 AB	abacus

In special circumstances, additional requests for assistive devices will be considered for special education students or students with a 504 Plan. The "Special Accommodations Request Form for Special Education Students or Students with a 504 Plan" must be obtained from the ADE Office of Student Assessment. A copy of the approved form must be kept in the School Test Coordinator's office. Contact the ADE Office of Student Assessment at 501-682-4558.

#### Allowable Limited English Proficient (LEP) Accommodations include the following:

Code	Definition
1 LEP - ET	<b>extended time</b> <b>Important:</b> All testing scheduled for a given day must be completed by the conclusion of that school day.
2 LEP - WTWD	word-to-word dictionary Limited English Proficient students may use an English/native language word-to- word dictionary that contains no definitions or pictures, if it is part of a student's LPAC Plan.
3 LEP - IS	individualized scheduling
4 LEP - PREF	preferential seating (study carrel)
5 LEP - SMGT	small group testing
6 LEP - INT	individual testing
7 LEP - RST*	reading of the science test in English
8 LEP - NB	noise buffer

\*The Test Administrator will complete the Affidavit Waiver Form.

#### Accommodations that currently are not available include the following:

- digital audio
- languages other than English
- limiting multiple-choice answers

# **Students Not Tested**

- Homebound students
- Home-schooled students
- Incarcerated students
- Students in Residential Treatment Centers
- Students in Juvenile Detention Centers

## READING, RECORDING, AND TRANSCRIPTION OF STUDENT RESPONSES

Special Education students, Limited English Proficient students, and students with a 504 Plan may receive the accommodation of having the Biology End-of-Course Examination read to them if the accommodation is listed in their IEPs, LPAC Plans, or 504 Plans and is used on a regular basis in the classroom. **Do not** code the Special Education Accommodations section for students with a 504 Plan. However, they may still receive accommodations that are in the students' 504 Plans and used regularly in the classroom. Complete the 504 Accommodation section of the "Teacher Use Only" box, as appropriate, for 504 students taking the Large Print or Braille versions of the test and for 504 students receiving the accommodation of having portions of the test read to them.

In certain cases, a student's response to test questions will require recording (i.e., a teacher records the student's verbal responses and places them into his/her answer document) or transcription (i.e., the responses must be coded or written in the student's answer document by someone other than the student). In those cases where a student's responses to test questions require recording or transcription (e.g., Large Print, Braille, or other approved accommodations), the recording or transcription needs to be done by a teacher or administrator who is **currently licensed** by the Arkansas Department of Education and **must** occur within the district, prior to the shipment of materials to Questar. If the recording or transcription does not occur within the district, the student's responses will be treated as nonscoreable or "not taken" by the contractor. Ideally, the recording or transcription should be performed by the District Test Coordinator or someone working directly under his or her supervision.

Only teachers or administrators who are **currently licensed** by the Arkansas Department of Education are allowed to read, record, or transcribe a test for students who have this accommodation. The Affidavit Waiver Form for Providing an Approved Accommodation provided in Appendix F must be copied and signed by the currently licensed Arkansas teachers or administrators providing the accommodation and placed behind (not stapled to) Affidavit 3—Test Administrator Security Form. Keep one copy on file at the district.

## SUGGESTED TRAINING AGENDA

The following is an outline of a potential training agenda to be used by District and School Test Coordinators for training Test Administrators prior to the administer the Mid-Year Biology End-of-Course Examination. This agenda offers suggested topics for discussion and may be modified to meet the specific needs of districts.

#### **Test Administration Assignments**

- Test Administrator Assignments for Specific Groups of Students
- Selected Test Administration Sites within School/District

#### **Test Administration Schedule**

- General Administration Schedule
- Specific Administration Schedule for School/District

#### **Test Administrator Responsibilities and Preparations**

- Test Administrator Responsibilities
- Preparing Students and Parents: Advance Notification of Testing, Student Identification Numbers
- Preparing Materials: Testing Materials, Other Materials
- Preparing the Administration Site
- Proper Administration of Accommodations

#### **Students to be Tested**

- Review information in the Mid-Year Biology End-of-Course Test Administration Manual and in this District and School Test Coordinators' Manual
- Accommodations for Testing (Appendix A)

#### **Test Security**

- Testing Guidelines and Security Guidelines
- Procedures for Test Security: Identify Secure Area, Securing Materials Each Day of Testing

#### **Checklist for Test Administrators**

• Review Checklist in the Test Administration Manual

#### **Procedures during Test Administration**

- Review Test Administration Scripts provided in the Test Administration Manual
- Review procedures for handling unexpected events (power outage, student writing in the wrong place, student with cell phone)

#### **Procedures after Test Administration**

- Review Completing the "Teacher Use Only" box if assigning Test Administrators to do so
- Review Return of Materials to School Test Coordinators

# COMPLETING THE "TEACHER USE ONLY" BOX

It is the School Test Coordinator's responsibility to complete the "Teacher Use Only" box after all testing is completed, or designate a person to do so.

**Information coded in the "Teacher Use Only" box is used to place students in the appropriate reporting categories.** Therefore, it is critical that the information requested be completed correctly as applicable to each student. Students will not be reported correctly if the appropriate information is not coded on their answer documents. **Coding for students cannot be changed after answer documents are sent to Questar.** 

The School Test Coordinator and/or the person authorized to mark the Free and/or Reduced Lunch section are the only persons who should mark this box. See page 54 for information about persons authorized to mark the Free and/or Reduced Lunch section.

Verify that students did not mark any circle(s) in the "Teacher Use Only" box.

The sections in the "Teacher Use Only" box include the following: Monitored Former LEP, 504 Accommodations, ESI Codes, Special Education Accommodations, Free and/or Reduced Lunch, Migrant Student, Gifted and Talented, Foreign Exchange, Highly Mobile, Limited English Proficient (LEP), LEP student less than one year in the U.S., LEP Accommodations, and Student NOT Tested (on page 2 of the answer document).

After all testing is finished, the "Teacher Use Only" box must be completed. If a student label has been used, it is not necessary to code the circles for Monitored Former LEP, Free and/or Reduced Lunch, Gifted and Talented, and Limited English Proficient (LEP) in the "Teacher Use Only" box. This information is already contained in the student label barcode and will override information coded in the "Teacher Use Only" box. Only those sections of the "Teacher Use Only" box that have an asterisk, 504 Accommodations, ESI Codes, Special Education Accommodations, Migrant Student, Foreign Exchange, Highly Mobile, LEP student less than one year in the U.S., LEP Accommodations, and Student NOT Tested) need to be completed, as appropriate, if a student label is used.

The following pages provide instructions for completing all of the sections in the "Teacher Use Only" box, as appropriate for each student.

**Important:** A student label **must** be used on a student answer document or the Student Not Tested Form, if one is provided for a student and the student's <u>school, grade, State ID number, and last name</u> are correct. If the student's <u>school, grade, State ID number, and/or last name</u> are incorrect, a student label cannot be used and all demographic information on the answer document must be bubbled. Information provided by the ADE from eSchoolPLUS will override anything coded for the sections of the "Teacher Use Only" box without an asterisk. If information for a student is incorrect, it must be updated in eSchoolPLUS prior to testing. See page 9 for more information about updating student demographic information. A sample of the "Teacher Use Only" box appears on the next page. (Note: Overall appearance will vary, depending on the examination being administered.)

	SPECIAL EDUCATION ONLY *ESI Codes		Free and/ or Reduced Lunch	LEP ONLY	
TEACHER		MD (9) SLD DI (10) SI	*Migrant Student	Limited English Proficient (LEP)	
USE ONLY	3 HI 7 0	ОНІ (1) ТВІ ED (12) VI	Gifted and Talented	*LEP student less than one year in the U.S.	
	*Special Education		*Foreign Exchange	*LEP Accommodations	
	Accommodations		Exchange	1 LEP - ET 2 LEP - WTWD	
Year 1 Year 2     *504 Accommodations	(1) TRAN (2) REC	(8) MD (9) NB	*Highly Mobile	3 LEP - IS	
○ 504 - RST	3 SIGN	10 IS	Student enrolled	(4) LEP - PREF	
○ 504 – LPT	4 PREF	(11) ET	in school/ district after	5 LEP - SMGT	
─ 504 – BT	5 SMGT	(12) LPT	October 1,	6 LEP - INT	
Student NOT Tested	6 INT	(13) BT	2014	(7) LEP - RST	
Mark the reason in box 9 on page 2.	(7) RST	(14) AB		(8) LEP - NB	

#### **Monitored Former LEP**

A student's Monitored Former LEP status does not need to be coded on the student answer document if a student label is used. If a student label is not used, complete the Monitored Former LEP section of the "Teacher Use Only" box, as appropriate. Fill in the circle for Year 1 if the student is in the first year of monitoring, and fill in the circle for Year 2 if the student is in the second year of monitoring.

Monitored Former LEP (MFLEP) students include those who

- have exited out of a language instruction educational program funded by Title III into classrooms that are not tailored for LEP students;
- were exited from ESL services and whose academic progress is being monitored for two years in the regular education classroom as required by federal law; and
- were identified as LEP at some time in the prior two years but who no longer meet the state's definition of LEP.

#### \*504 Accommodations

Complete the 504 Accommodations section of the "Teacher Use Only" box, as appropriate, regardless of whether or not a student label is used. Fill in the circle for Read-aloud (RST) for any 504 student receiving the accommodation of having portions of the test read to them. Fill in the circle for Large Print Test (LPT) for any 504 student taking the Large Print version of the test and fill in the circle for Braille Test (BT) for any 504 student taking the Braille version of the test.

**Note:** 504 students may receive additional accommodations included in their plan but do not bubble them in the "Teacher Use Only" box. See page 59.

#### \*ESI Codes

Complete the student's ESI code in the "Teacher Use Only" box, as appropriate, regardless of whether or not a student label is used.

If a student participated in the testing and is part of a specific educational program, fill in the appropriate circle in the section labeled "ESI Codes." Choose the correct category for each exceptional student according to the list below. Fill in **only one** circle for numbers 1–12. If more than one condition exists, fill in the circle for the **primary** condition. Note that number 5 is MD for students with multiple disabilities.

1	AU	autism	7	OHI	other health impairment
2	DB	deaf-blindness	8	ED	emotional disturbance
3	HI	hearing impairment	9	SLD	specific learning disability
4	MR	mental retardation (both TMR and EMR)	10	SI	speech/language impairment
5	MD	multiple disabilities	11	TBI	traumatic brain injury
6	OI	orthopedic impairment	12	VI	visual impairment

#### \*Special Education Accommodations

Complete the Special Education Accommodations section of the "Teacher Use Only" box, as appropriate, regardless of whether or not a student label is used. Fill in the circle for each accommodation the student received during testing. **Refer to Appendix A** for additional information on accommodations that are permitted.

1	TRAN	a teacher transfers answers from the student's test booklet to an answer document
2	REC	a teacher records the student's verbal responses and places them into his/her answer document
3	SIGN	directions signed for a student with a hearing impairment
4	PREF	preferential seating (study carrel)
5	SMGT	small group testing
6	INT	individual testing
7	RST	reading of the science test
8	MD	magnifying devices
9	NB	noise buffer
10	IS	individualized scheduling
11	ET	extended time
12	LPT	Large Print test booklet
13	BT	Braille test booklet
14	AB	abacus

**Do not code** the Special Education Accommodations section for students with a 504 Plan. However, students may still receive accommodations that are in their 504 Plans and used regularly in the classroom.

<sup>\*</sup>An asterisk indicates that the section **must** be coded whether or not a student label is used.

- **Important:** Accommodations 1, 2, 7, 12, and 13 require that the Test Administrator to complete the Affidavit Waiver Form.
- **Note:** Extended time means that the whole school day may be used for the portion of the test that is scheduled for that day. When extended time is allowed, students must complete each session in the order scheduled before moving on to the next session. Students who are at different points in the test schedule must be isolated from students on the regular schedule for testing, during breaks, and during lunch. Extended time does not allow students to go back into a session at a later time in the day to continue working or to complete unfinished items.

#### Free and/or Reduced Lunch Students

A student's eligibility for Free and/or Reduced Lunch does not need to be coded on the answer document if a student label is used. For students without labels, only the School Test Coordinator and/or the person authorized in the agreement signed by the school with Child Nutrition can code the section for students eligible for Free and/or Reduced Lunch. This information must be filled out after testing is completed. This section cannot be marked by the Test Administrator. (Refer to Commissioner's Memo #FIN-09-041; contact person is Sheila Chastain at 501-324-9502.)

#### \*Migrant Students

Complete the Migrant Student section of the "Teacher Use Only" box, as appropriate, regardless of whether or not a student label is used. In the section labeled "Migrant Student," fill in the circle for any student meeting the following guidelines: Children of migratory agricultural workers or migratory fishers, including children who are workers themselves and the spouses of such workers, who have been identified by the Migrant Education Program (MEP) as migrant children.

For questions related to migrant student information, the District Test Coordinator should contact Stan Young at 501-324-9660.

#### **Gifted and Talented Students**

A student's status as Gifted and Talented does not need to be coded on the answer document if a student label is used. If a student label is not used, complete the Gifted and Talented section of the "Teacher Use Only" box, as appropriate.

#### \*Foreign Exchange Students

Foreign exchange students must be identified as such on their answer documents regardless of whether or not a student label is used. To identify foreign exchange students, the School Test Coordinator (or designated person) must code each student's answer document by filling in the circle for Foreign Exchange in the "Teacher Use Only" box.

#### \*Highly Mobile Students

Complete the Highly Mobile section of the "Teacher Use Only" box, as appropriate, regardless of whether or not a student label is used. In the section labeled "Highly Mobile," fill in the circle for any student enrolled in the school or moving between schools **after** October 1, 2014.

<sup>\*</sup>An asterisk indicates that the section **must** be coded whether or not a student label is used.

#### Limited English Proficient (LEP) Students

A student's status as Limited English Proficient does not need to be coded on the answer document if a student label is used. If a student label is not used and the student is designated as Limited English Proficient, complete the Limited English Proficient (LEP) section of the "Teacher Use Only" box, as appropriate. If an LEP student is also participating in a special education program, fill in the appropriate circle (1-12) in the ESI Codes section and the LEP circle.

#### \*LEP student less than one year in the U.S.

If a student is Limited English Proficient and has been in the U.S. less than one year, fill in the circle, regardless of whether or not a student label is used.

#### \*LEP Accommodations

Complete the LEP Accommodations section of the "Teacher Use Only" box, as appropriate, regardless of whether or not a student label is used. Fill in the circle for each accommodation the student received during testing.

**Important:** Special education accommodations take precedence over LEP accommodations for students who are both Limited English Proficient and participate in special education programs. If a student with disabilities is also Limited English Proficient, mark **only** the Special Education Accommodations section. The only circumstance in which both the Special Education Accommodations section and LEP Accommodations section may be marked is if the student received the LEP accommodation of using a word-to-word dictionary.

1 LEP - ET	extended time
2 LEP - WTWD	word-to-word dictionary
3 LEP - IS	individualized schedule
4 LEP - PREF	preferential seating (study carrel)
5 LEP - SMGT	small group testing
6 LEP - INT	individual testing
7 LEP - RST	reading of the science test in English
8 LEP - NB	noise buffer

Important: Accommodation 7 requires that the Test Administrator complete the Affidavit Waiver Form.

**Note:** Extended time means that the whole school day may be used for the portion of the test that is scheduled for that day. When extended time is allowed, students must complete each session in the order scheduled before moving on to the next session. Students who are at different points in the test schedule must be isolated from students on the regular schedule for testing, during breaks, and during lunch. Extended time does not allow students to go back into a session at a later time in the day to continue working or to complete unfinished items.

<sup>\*</sup>An asterisk indicates that the section **must** be coded whether or not a student label is used.

#### \*Student NOT Tested

An answer document or Student Not Tested Form **must** be submitted for any student who was scheduled to take the *Mid-Year Biology End-of-Course Examination* and/or received a label but **took NO portion of the test**. All students who received a student label must be accounted for by returning either an answer document or a Student Not Tested Form. If it is known in advance of testing that a student who received a label will not be testing, please use the Student Not Tested Form to record the reason not tested. If a student does not test and his or her label has been placed on an answer document, if the student did not receive a student label, if the label was damaged, or if the student's <u>school, grade, State ID number, or last name</u> are incorrect on the label, follow the instructions below.

Fill in the circle for the appropriate reason code (mark **only** one) on page 2 of the student answer document. All student labels sent to schools must be used on answer documents or Student Not Tested Forms (unless the student's <u>school</u>, <u>grade</u>, <u>State ID</u> number, <u>and/or last name</u> have changed or are incorrect on the Preliminary Demographic Verification Roster). If the reason the student did not test is not listed on page 2 of the answer document, or if the student refused to take all portions of the test, the District Test Coordinator must contact the ADE Office of Student Assessment at 501-682-4558 for further instructions.

All of the information (as appropriate for the student) requested on the student answer document must be completed.

TEACHER USE ONLY
9 *Student NOT Tested
Complete ALL of the information (as appropriate for the student) requested on page 1 of this answer document
for any student who was scheduled to take the Mid-Year Biology End-of-Course Examination but took NO
portion of the test. Instructions for completing page 1 are provided in the Test Administration Manual. Fill
in the circle for the reason (mark ONLY one) the student took NO portion of the test. If a Student NOT
Tested circle is filled in, the student response portion of the answer document should be completely blank and contain no eraser marks.
(1) Absent on ALL days of the test administration, including the make-up test administration
(2) Expelled/suspended
3 Extended hospitalization
Residential treatment     S Homebound
Homebound     Incarcerated
7 Juvenile detention
Transferred to a different school/district in Arkansas
(9) Moved to a different state/out of country
(1) Enrolled in a home school/private school
(1) Completed an alternate portfolio assessment
(1) Special Education services for home school/private school
(1) Student was incorrectly identified as taking Biology
Withdrew from school or course
(15) Student has already taken the Biology End-of-Course Examination
® SRT
1 Deceased
(18) School district/school failed to administer the examination

Important: Fill in circle 16, SRT (Student REFUSED to Test) in the Student NOT Tested section for any student who refused to take **all** portions of the test. The Test Administrator must notify the School Test Coodinator of any students refusing to take **all** portions of the test. (The School Test Coordinator will contact the District Test Coordinator who will then notify the ADE Office of Student Assessment.)

See page 7 for additional information regarding students not tested and for information regarding erasures on the answer document.

\*An asterisk indicates that the section **must** be coded whether or not a student label is used.

## January 2015 Arkansas Mid-Year Biology End-of-Course Examination

Additional Material Order Access

QAI08682

Quick Reference Guide —

#### **Availability & System Requirements**

- Access to ServicePoint for additional material orders (AMOs) will be available Dec. 29, 2014 Jan. 13, 2015.
- Internet access through an internet browser-Microsoft Internet Explorer (version 5.5 or higher) preferred.
- Adobe Acrobat Reader (version 8.0 or higher recommended).
- Access ServicePoint<sup>™</sup> through https://ar-servicepoint.guestarai.com/

Please continue to use the same user name and password you used to enter enrollments in the fall of 2014 and are currently using to access EOC Spring 2014 reports. After entering your password, you will be at the Home Page where you will "choose a business area from the menu choice to the left". For AMOs, begin at "Material Distribution". Additional materials are ordered at the district level and shipped to the District Superintendent. Please enter counts for each material item needed.

#### System Navigational Instructions

#### To Perform any of the Three Following Functions Please select "EOC Mid-Year 2015" from the "Test Admin" dropdown box on the left side of the screen. 1 2. Click on the "Material Distribution" menu on the left of the screen. Click on the "Material Orders" link on the left side of the screen. To View Current Orders 1. From the "Manage Material Orders" screen, select the order you wish to view by clicking the option button (the circle) to the left of the order. Click on the "Review" button at the bottom-center of the screen. 2. From the "Material Order Summary" screen, you will see the location and address to which the order was 3. shipped. In addition, you will see the materials and quantities included on this order. 4 Completed orders are not available for edit or change. 5. Click the "Return" button to return to the previous screen. To Track Orders 1. From the "Manage Material Orders" screen, find the order you wish to view. 2. To the right of the order, you will see "Shipment Tracking" information. Click on the highlighted link and it will take you to the UPS website where the shipment tracking information is available. This will provide you with time and date of delivery, along with the name of the person who signed for the shipment. If the shipment has not been delivered, package progress details, including expected delivery date and time are available. Close the UPS window when you are finished and you will be back at the "Manage Material Orders" screen. 3. To Enter a New Order for Additional Materials 1. From the "Manage Material Orders" screen, click on the "Add" button at the bottom of the screen. 2. The "Material Order Detail" screen will default to your system information. Click on the "Next" button at the bottom of the screen. From the "Material Order Contact Detail" screen, select the Order by District Contact Address from the drop-3. down box. The Ship to District Contact Address will default to the required option. Click the "Next" button at the bottom of the screen. 4. The "Material Order Summary" screen will provide the shipping details for your new order. Click the "Save Then 5. Enter Order Lines" button at the bottom of the screen. On the "Manage Material Order Lines Multi Add" screen, all available items will be displayed. Please enter the 6. quantities of materials you need for your district. If you need to order return kits, you will be prompted to call Customer Service to order. These cannot be ordered online. Note: You must click the "Save" button at the bottom of the screen to submit your order. If you click the "Return" button, no materials will be ordered. 7. If you need to change your order quantities, you may go back to the "Manage Material Orders" screen, select your order, and click the "Edit" button at the bottom of the screen. This will take you back through the process and allow you to make changes. Once an order number is assigned to your order, it has been forwarded to shipping and no further changes are allowed. Please allow 5 business days to receive your materials.

#### Additional Help

**Business Hours:** Monday-Friday, 8:00 AM - 5:00 PM CT **Customer Service:** (800) 643-8547, ARCustomerSupport@questarai.com To access ServicePoint you will need internet access and Adobe Acrobat Reader (version 8.0 or higher recommended).

#### January 2015 Arkansas Mid-Year Biology End-of-Course Examination Return Verification Access

#### - Quick Reference Guide -

#### **Availability & System Requirements**

- □ Access to ServicePoint for recording your return materials will be available January 6 January 30, 2015.
- □ Internet access through an internet browser—Microsoft Internet Explorer (version 5.5 or higher) preferred.
- Adobe Acrobat Reader (version 8.0 or higher recommended).
- □ Access ServicePoint<sup>™</sup> through <u>https://ar-servicepoint.questarai.com/</u>

Please continue to use the same user name and password you used to enter enrollments in the fall of 2014 and are currently using to access **EOC Spring 2014** reports. After entering your password, you will be at the Home Page where you will "choose a business area from the menu choice to the left".

#### **System Navigational Instructions**

#### To Enter Return Material Information

- 1. Please select "EOC Mid-Year 2015" from the "Test Admin" dropdown box on the left side of the screen.
- 2. Click on the "Address Book" menu on the left of the screen.
- 3. Click on the "Districts" link on the left side of the screen.
- 4. From the "Manage Districts" screen, select your district by clicking the option button (the circle) to the left of the district code.
- 5. Click on the "Return Materials" button at the bottom-left of the screen.
- 6. From the "**Return Materials**" screen, please enter the number of boxes you are returning and the date that UPS picked up the boxes for return (by label color). As you click in the return date window, a calendar will appear, defaulted to today's date. If your return date is different than today, please click on your actual return date. This will fill in the box for you.
- 7. Enter your email address, confirm your email address, and click "**Save**" at the bottom of the screen. An email confirmation of your box counts will be sent to you.

#### Additional Help

 Business Hours:
 Monday–Friday, 8:00 AM – 5:00 PM CT

 Customer Service:
 (800) 643-8547, <u>ARCustomerSupport@questarai.com</u>

 To access ServicePoint you will need internet access and Adobe Acrobat Reader (version 8.0 or higher recommended).

The forms listed below are provided on the following pages of this manual:

- Sample Affidavit Waiver Form for Providing an Approved Accommodation
- Sample Additional Materials Order Form
- Sample Secure Material Transfer Form
- Sample Student Not Tested Form
- Sample School Packing List
- Sample Shipment Summary List
- Sample Box Content List
- Sample Affidavit 1—District Level Test Security Form
- Sample Affidavit 2—School Level Test Security Form
- Sample Affidavit 3—Test Administrator Security Form
- Sample Test Booklet Security Form
- Sample Preliminary Demographic Verification Roster
- Sample Answer Document Demographic Form
- Sample School/Course Header Sheet
- Sample Classroom/Group Information Sheet
- Sample Scoreable Material Transmittal Form
- Sample Administration Feedback Form

# SAMPLE AFFIDAVIT WAIVER FORM FOR PROVIDING AN APPROVED ACCOMMODATION



Mid-Year Biology End-of-Course Examination AFFIDAVIT WAIVER FORM for Providing an Approved Accommodation January 2015

I provided an approved testing accommodation for:

Student's Name	Answer Document Number*	By: reading/ transcribing/ recording	Session(s)	Content Area

I agree not to copy, use in my classroom, or discuss any of the test questions I have read.

Date

Signature of Currently Licensed Arkansas Teacher Providing Accommodation

District Name and School Name

\* Answer document number is found on the front cover in the lower right corner inside the shaded bar.

Keep one (1) copy for file and paper band one (1) copy together with all Affidavit Waiver Forms for the district behind the Affidavits.

# ACTAAP

Arkansas Comprehensive Testing, Assessment, and Accountability Program

# Additional Materials Order Form Mid-Year Biology End-of-Course Examination January 2015

District Name:		District LEA:
District Test Coordinator:		Phone:
E-mail:		Contact Preference:
You may enter your material order on the	Quantity	
ServicePoint <sup>TM</sup> website		
https://ar-servicepoint.questarai.com/Login.aspx or		
indicate the materials needed by entering quantities and submitting	>	
this form by e-mail or fax to	50	
Questar Assessment, Inc Arkansas Customer Service	Biology	
FAX 866-688-0419 ARCustomerSupport@QuestarAI.com	B	
Manuals		
District and Test Coordinators' Manual		_
Test Administration Manual		_
Answer Documents and Test Booklets	1	-
Answer Document		_
Test Booklet		_
Large Print Test Booklet Braille Test Booklet		_
Ancillary Materials		
School/Course Header Sheet		-
Classroom/Group Information Sheet		-
Affidavit 1—District Level Test Security Form		
Affidavit 2—School Level Test Security Form		
Affidavit 3—Test Administrator Security Form		
Student Not Tested Form		
Parent Notification Pamphlet		
Line Placement Template		_
Paper Band		
District Return Materials	r	_
Scoreable Materials Return Instructions		_
District Scoreable Materials Transmittal Form(s)		_
Scoreable Materials Return Label		_
Scoreable Materials UPS Label Nonscoreable Materials Return Instructions		_
Nonscoreable Materials Return Label		-
Nonscoreable Materials Return UPS Label		-
Student Label		
School Name:		School LEA:
School Name:		School LEA:
Preliminary Demographic Verification Roster		
School Name:		School LEA:
School Name:		School LEA:
Test Booklet Security Form		
School Name:		School LEA:
School Name:		School LEA:
School Nume.		SCHOOL LEA.

$\underbrace{A \mathcal{L} \mathcal{T} A A P}_{\text{Arkansas Comprehensive Testing,}} \text{ SECURE MATERI}_{\text{Assessment, and Accountability Program}}$	SECURE MATERIAL TRANSFER FORM
Examination:	Examination:
District LEA #:	District LEA #:
Name of District Transferring:	Name of District Receiving:
No. of Documents Transferred:	No. of Documents Received:
Security ID Number(s) Transferred:	Security ID Number(s) Received:
Signature of Sender:	Signature of Receiver:
Date:	Date:
<b>Instructions:</b> Each district shall retain a copy of this form. A copy shall be faxed to the ADE ( Arkansas Customer Service at (866) 688-0419. This form must be completed and signed by this Secure Material Transfer Form to the appropriate school's Test Booklet Security Form(s).	Instructions: Each district shall retain a copy of this form. A copy shall be faxed to the ADE Office of Student Assessment at (501) 682-4886 and to Questar Arkansas Customer Service at (866) 688-0419. This form must be completed and signed by both districts before it is faxed. Both districts must staple a copy of this Secure Material Transfer Form to the appropriate school's Test Booklet Security Form(s).

# SAMPLE SECURE MATERIAL TRANSFER FORM

# ACTAAP

School Name:

District Name:

Arkansas Comprehensive Testing, Assessment, and Accountability Program

SCHOOL INFORMATION

## Mid-Year Biology End-of-Course Examination

# Student Not Tested Form 2015 A Student Not Tested Form should be used when it is known in advance of testing that a student who received a student label will not be taking the examination. Please read the instructions below. SNT Code: 1 2 3 4 5 6 7 8 9 10 11 12 13 14 15 X 17 18 ALIGN TOP OF LABEL HERE Position label WITHIN the dotted lines. В SNT Code: 1 2 3 4 5 6 7 8 9 10 11 12 13 14 15 X 17 18 NOT WRITE ALIGN TOP OF LABEL HERE Position label WITHIN the dotted lines. **BEYOND THIS AREA** SNT Code: (1 (2 (3 (4 (5 (6 (7 (8 (9 (10) (11) (12 (13 (14 (15 **X** (17 (18 ALIGN TOP OF LABEL HERE Position label WITHIN the dotted lines. ALIGN TOP OF LABEL HERE Position label WITHIN the dotted lines.

 Fill in the appropriate bubble <u>above</u> the label to indicate why the student did not test, using the

codes below.
Return this form to Questar along with other testing materials according to the instructions provided in the manuals.

INSTRUCTIONS
 Write in your School and District name above.
 Place student labels for students not testing in a

#### **Student NOT Tested Codes**

- 1. Absent on ALL days of the test administration, including the make-up test administration
- 2. Expelled/suspended

dotted label box.

- 3. Extended hospitalization
- 4. Residential treatment
- 5. Homebound
- 6. Incarcerated
- 7. Juvenile detention
- 8. Transferred to a different school/district in Arkansas
- 9. Moved to a different state/out of country
- 10. Enrolled in a home school/private school
- Completed an alternate portfolio assessment
   Special Education services for home school/
- private school
- 13. Student was incorrectly identified as taking this course
- 14. Withdrew from school or course
- 15. Student has already taken this Biology End-of-Course Examination.
- 16. Reason 16 not applicable on this form. Must be coded on an answer document.
- 17. Deceased
- School district/school failed to administer the examination

QAI14067

Examination
End-of-Course
id-Year Biology
<b>Arkansas Mid</b>

January 2015

School Packing List Shipment 1 – Biology

	District Questar Order # 314985 AR1506 MY EOC	permenuent Order Date: December 17, 2014	- - -	Fack Date: December 26, 2014	
Ship to District:	Arkansas School District	200 Main St.	Little Rock, AR 72201 (501) 682-9999		
Packed For School:	79-99-999 Arkansas High School				
LEA Number:	99-99-999 School: A-locase ITisk School	ALKALISAS FLIGIL OCHOUL	District LEA #: 99-99	District:	Arkansas School District

Ord'd	Shipped	BO'd	Material Name	Packing Information	Received	Returned
1	1	0	Test Booklet Security Form	Box 1: 1 Each		
50	50	0	Biology Test Book	Box 1: 5 Pkg/10		

or damaged, notify Questar Assessment immediately at 1-800-645-854/ <b>Total Boxes</b>
Please use this packing list to verify quantities of materials shipped to you. If you find materials missing or damaged, notify Questar Assessment immediately at 1-800-643-834/

# Arkansas Mid-Year Biology End-of-Course Examination

Order #: 314784 Mid-Year EOC

January 2015

Shipment Summary List Packaged for: 99-99-999 Arkansas High School

Total Boxes This Shipment: 2

# Box 1 of 2 (Box ID: B80023738)

Qty	Material Name	Packing Information	Security Number(s)
1	Test Booklet Security Form	1 Each	
40	Biology Test Booklet	4 Pkgs/10	31000011-31000050

## Box 2 of 2 (Box ID: B80023739)

Qty	Material Name	<b>Packing Information</b>	Security Number(s)
10	Biology Test Booklet	1 Pkgs/10	31000051-31000060

# Arkansas Mid-Year Biology End-of-Course Examination

Order #: 314784 Mid-Year EOC

January 2015 Box Content List

Packaged for: 99-99-999 Arkansas High School

## Box ID: B80023738

Qty	Material Name	Packing Information	Security Number(s)
1	Test Booklet Security Form	1 Each	
40	Biology Test Booklet	4 Pkgs/10	31000011-31000050

Questar Assessment, Inc.

Page 1 of 1

Printed 12/26/2013 DASP1



## Mid-Year End-of-Course Biology Examination District Level Test Security Form AFFIDAVIT 1

District Name:

LE	A	Nu	mb	er
		-		
	$\bigcirc$			

This affidavit must be completed and signed by both the District Superintendent and the District Test Coordinator. The signed Affidavit 1 must be returned with the **scoreable** materials for the *Mid-Year End-of-Course Biology Examination* according to the instructions in the manuals for the current administration.

**District Information** 

I certify that I have informed all School Test Coordinators and all persons who administer or help administer the *Mid-Year End-of-Course Biology Examination* of the secure nature of these tests. These individuals have also been informed that unless there is an approved accommodation, they are not allowed to read test items or students' responses to test items.

I certify that all School Test Coordinators, School Principals, Test Administrators, and all persons who administer or help administer the *Mid-Year End-of-Course Biology Examination* have signed Affidavit 2 or Affidavit 3 as appropriate, and that all affidavits have been accounted for and returned to Questar.

I certify that to my knowledge, no one in this district has read, copied, reproduced, or released in any way the secure *Mid-Year End-of-Course Biology Examination* items or students' responses to test items. As directed in the manuals for the current administration, all **used and unused** test booklets, all **used** answer documents, and all completed Student Not Tested Forms have been packaged and returned to Questar.

I have read the statements above and understand that I am certifying that they are true. I understand that violating any of the Arkansas Department of Education's test security procedures could result in revocation of my license.

District Superintendent's Name:		
	(PRINT)	
Signature:	Date Signed:	
District Test Coordinator's Name:		
	(PRINT)	
Signature:	Date Signed:	

DO NOT WRITE BEYOND THIS AREA



## Mid-Year End-of-Course Biology Examination School Level Test Security Form AFFIDAVIT 2

District/School Information	
District Name:	
School Name:	

This affidavit must be completed and signed by both the School Test Coordinator and the School Principal. The signed Affidavit 2 is to be returned to the District Test Coordinator at the completion of testing. This affidavit must be returned with the **scoreable** materials for the *Mid-Year End-of-Course Biology Examination* according to the instructions in the manuals for the current administration.

. <b>Г</b> ]    - 		EA ()	mb -	 0	0	

I certify that, to my knowledge, no one in this school building has read, copied, reproduced, or released in any way the secure *Mid-Year End-of-Course Biology Examination* items or students' responses to test items. As directed in the manuals for the current administration, all **used and unused** test booklets, all **used and unused** answer documents, and all completed Student Not Tested Forms have been packaged and returned to the District Test Coordinator.

I certify that all Test Administrators and all persons who administer or help administer the *Mid-Year End-of-Course Biology Examination* have signed Affidavit 3 as appropriate and that all affidavits have been accounted for and returned to the District Test Coordinator.

I have read the statements above and understand that I am certifying that they are true. I understand that violating any of the Arkansas Department of Education's test security procedures could result in revocation of my license.


School Test Coordinator's N	ame:		
		(PRINT)	
Signature:		Date Signed:	
School Principal's Name:			
School I fine par s tvanie		(PRINT)	
Signature:		Date Signed:	
		Ū.	
-	DO NOT WRITE BEYOND THIS AREA	-	QAI14069
•	DO NOT WRITE BETOND THIS AREA	•	
33587452-01			



## Mid-Year End-of-Course Biology Examination Test Administrator Security Form AFFIDAVIT 3

	District/School Information
District Name:	
School Name:	

This affidavit must be signed by all Test Administrators (persons who give or help give the test) and returned to the School Test Coordinator. Affidavit 3 must be returned to the District Test Coordinator upon completion of testing. This signed affidavit must be returned with the **scoreable** materials for the *Mid-Year End-of-Course Biology Examination* according to the instructions in the manuals for the current administration.



I certify that I have not read, copied, reproduced, or released in any way the secure *Mid-Year End-of-Course Biology Examination* items or students' responses to test items. I have not conducted any inappropriate test preparation activities with students that could invalidate the test results or give them an unfair advantage over others. As directed in the manuals for the current administration, all **used and unused** test booklets, all **used and unused** answer documents, and all completed Student Not Tested Forms have been packaged and returned to the School Test Coordinator.

I have read the statements above and understand that I am certifying that they are true. I understand that violating any of the Arkansas Department of Education's test security procedures could result in revocation of my license.

Test Administrator's Name:		
	(PRINT)	
Signature:	Date Signed:	
Test Administrator's Name:		
	(PRINT)	
Signature:	Date Signed:	
Test Administrator's Name:		
	(PRINT)	
Signature:	Date Signed:	
Test Administrator's Name:		
	(PRINT)	
Signature:	Date Signed:	
Test Administrator's Name:		
	(PRINT)	
Signature:	Date Signed:	

DO NOT WRITE BEYOND THIS AREA

-

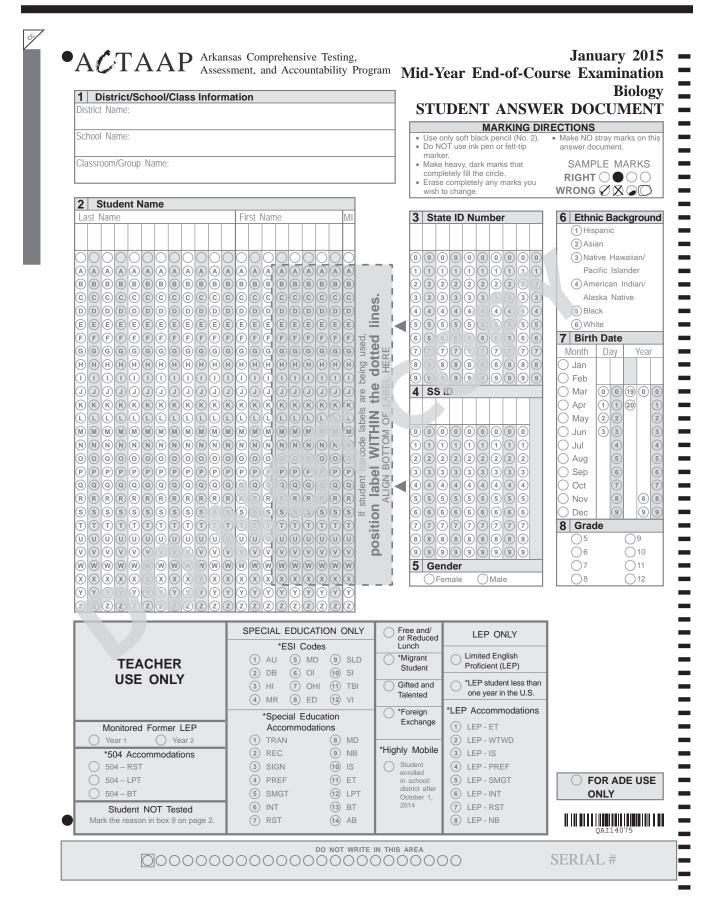
		Arkansas Mid-Year Biology End-of-Course Examination January 2015	ear Biolog	logy End-of. January 2015	-Course I	Txaminati	uo		
		Test	Test Booklet Security Form – Biology	rity Form –	- Biology				
	۔ 66-66			School		666-66-66			
District Name: Arka Biology Test Booklet	<u>Arkansas So</u> oklet	Arkansas School District oklet		School Range	School Name: AI Range Assigned to	Arkansas High School 1 to the entire school 31	School Name: Arkansas High School Range Assigned to the entire school: 31000011-31000060	0011-31000	060
Make as many co, Administrator in t distributed and the	pies of this for the first two co e School Test	Make as many copies of this form as needed to sign secure test booklets out to and in from Test Administrators. Enter the ID range assigned to each Test Administrator in the first two columns. Each Test Administrator must initial in the "Out" column under "Test Booklet Receipt and Return" when the booklets are distributed and the School Test Coordinator must initial in the "Out" column when they are returned and counted each day after testing.	oklets out to <i>z</i> must initial in " column whe	und in from 7 the "Out" of they are re	Test Administration of the second sec	strators. Ente "Test Bookl	secure test booklets out to and in from Test Administrators. Enter the ID range assigned to each Test dministrator must initial in the "Out" column under "Test Booklet Receipt and Return" when the boc itial in the "In" column when they are returned and counted each day after testing.	assigned to a Return" who ng.	each Test en the booklets are
The Biology test l be returned to the	booklets, as w District Test (	The Biology test booklets, as well as the answer documents, must be kept in a secure storage area. Secure materials and all Test Booklet Security Forms MUST be returned to the District Test Coordinator. If these materials are not returned, a letter of explanation MUST be attached to this form.	be kept in a s not returned,	ecure storag a letter of ex	e area. Secu xplanation M	tre materials a 10ST be atta	and all Test Bo ched to this for	oklet Securi m.	ty Forms MUST
Test Booklet	oklet	A concerned to:		Test	t Booklet Re	Test Booklet Receipt and Return	um		Date Returned
Security ID Range	Range	Test Administrator Name	Day	1		Day 2	Make-up	dn-	to District Test
From	Through		Out	П	Out	ln	Out	In	Coordinator
Order Number: 314985									12/26/2013 3:38:16 PM

The following provides a key to the information that is printed on the Preliminary Demographic Verification Roster. Using the Preliminary Demographic Verification Roster, verify that the information for each student is correct. If the student's <u>school</u>, <u>grade</u>, <u>State ID number</u>, <u>and/or last name</u> are incorrect, the student's label cannot be used. If any other information is incorrect, the student label **must** still be used, but you will need to correct the information in eSchoolPLUS by the date listed on page 9 of this manual. The updated information will then be provided to Questar on the first day of testing. Student records will be updated prior to reporting.

January 2015														
				Prelimina	iry Demogra	phic Ver	ification R	oster			/			
	District LEA: 99-99 Arl	kansas S	chool Distric	;t			Schoo	ol LEA: 99	-99-999	Arkansas High Sc	hool			
	end of the day on Friday prior to reporting. Subject: Biology	r, January	716, 2015. Th Birth	e updated informa	ation will then b	e provided	to Questar o	n the first da	ay of test	ing. Student record	s will be updated			
Γ				Number	SS ID	Gender	Ethnicity*	MFLEP*	LEP	Lunch				
ſ	Name (Last. First. MI)	Grade	Date	Numper	33 10	Genuer					Talented			
	Name (Last, First, MI) Daley, Charles P	Grade 11	Date 03-19-90	1234567890	987654321	M	3	1	Y	Y	Talented N			
								1		Y N				
	Daley, Charles P	11	03-19-90	1234567890	987654321	М	3	1	Y	Y	N			
	Daley, Charles P Fitzgerald, Scott	11 11	03-19-90 04-09-91	1234567890 2345678901	987654321 876543210	M M	3 7	1	Y N	Y N	N N			

- 1. District LEA and District Name
- 2. School LEA and School Name
- 3. Subject
- 4. Student Name: Last Name, First Name, Middle Initial
- 5. Grade
- 6. Birth Date
- 7. State ID Number—10-digit State Reporting Identification Number
- 8. SS ID—Social Security Number or Federally-Assigned Identification Number
- 9. Gender: F = Female; M = Male
- 10. Ethnicity:
  - 1 Hispanic 2 Asian 3 Native Hawaiian/Pacific Islander
  - 4 American Indian/Alaska Native 5 Black 6 White 7 Two or More
- 11. MFLEP (Monitored Former LEP): 1 = (Year 1) the student is in the first year of monitoring; 2 = (Year 2) the student is in the second year of monitoring; blank field = the student is not identified as a Monitored Former LEP student
- 12. LEP: Y = Yes, the student is a Limited English Proficient student; N = No, the student is not a Limited English Proficient student
- 13. Free/Reduced Lunch: Y = Yes, the student receives Free and/or Reduced Lunch; N = No, the student does not receive Free and/or Reduced Lunch
- 14. Gifted and Talented: Y = Yes, the student is identified as Gifted and Talented; N = No, the student is not identified as Gifted and Talented

# SAMPLE ANSWER DOCUMENT DEMOGRAPHIC FORM



**Biology End-of-Course Examination** 



Arkansas Comprehensive Testing, Assessment, and Accountability Program

# 2014–2015 SCHOOL/COURSE HEADER SHEET

A School/Course Header Sheet MUST be completed and returned for each class or group testing in Biology, with the scoreable materials according to the instructions for District and School Test Coordinators provided in the manuals. Verify that the preprinted information on this form is correct for your school. If the preprinted information is correct, complete all information in boxes 3 and 4. If the preprinted information is not correct, please contact your District Test Coordinator for a blank form. If using a blank form, complete all information in boxes 1, 2, 3, and 4.

1 SCHOOL INFORMATION			
School Name:			
District Name:			
District Name:			
2 LEA NUMBER 3 NUMBER OF			/rite in ber below
County District School BEING RETUR		num	
4 CLASSROOMS/GROUPS INCLUDED	1		
List the name of each classroom/group returned under this School/Course Header Sheet (as they appear on the Classroom/Group Information Sheets). If you need	Number of an documen		
additional space, please use the back of this form.	returned ur class/group	nder	
1	Class/group	311661	
2			
3			
4			
5			~
6			area
7			this
8			.u te
9			t write
10			Do not v
11			ā
12			
13			
15			
<u>16</u> 17			
□ Please check here if additional classrooms/groups are listed on the back of this form.			

QAIxxxxx SCHS AR1504/1506/1508

## **Biology End-of-Course Examination**

Arkansas Comprehensive Testing, Assessment, and Accountability Program

# 2014–2015 CLASSROOM/GROUP INFORMATION SHEET

A Classroom/Group Information Sheet must be completed for each classroom/group tested and must be returned with the used answer documents. Please follow the return instructions for District and School Test Coordinators provided in the manual. Verify that the preprinted information on this form is correct for your school. If the preprinted information is not correct, please contact your District Test Coordinator for a blank form.

#### MARKING DIRECTIONS

- Use only soft black pencil (No. 2).
- Do NOT use ink pen or felt-tip marker.
- Make heavy, dark marks that completely fill the circle.
- Erase completely any marks you wish to change.
- Make NO stray marks on this sheet.

#### INSTRUCTIONS

#### 1 School Information

Print the school name and district name in the spaces provided in box 1. Please print clearly.

#### 2 LEA Number

In the row of boxes above the circles in box 2, print the school LEA number with which the group of answer documents is to be identified. In each column, darken the circle corresponding to the number printed in the box at the top.

#### 3 Classroom/Group Name

In the row of boxes above the circles in box 3, print the name of the teacher or group with which this group of answer documents is to be identified. The group name may be assigned by the School Test Coordinator. This name will appear on your score reports. In each column, darken the circle corresponding to the letter printed in the box at the top.

4 Number of Used Answer Documents Being Returned

In box 4, indicate the total number of used answer documents returned with this Classroom/Group Information Sheet. Enter and grid all three digits. For example, if the number of examinees is 25, enter 025 in the boxes. Then, fill in the corresponding circle in each column.

RING	0 0 0 0 0 0 0 0 0 0 0 0 0 0 0 0 0 0 0 0
SCOF E ON	$\bigcirc \bigcirc $
FOR US	000000000000000000000000000000000000000

QAI14064 CGIS AR1504/1506 33685756-01

1				<u>DL</u>		IFC	DR	MA	<b>TI</b>	ON	1				2	LE	A	NU	IMB	ER				
S	cho	ol	Na	me											С	our	nty		Dis	strict	$\Box$		Scho	ol
Di	stri	ct	Na	me									_											
	3011	01	iva	me	•										0		0		0	0		0	0	0
															1		1		1	(1)		1	1	1
_															2		2		2	2		2	2	2
															3		3		3	3		3	3	3
															4		4		4	4		4	4	4
														h	5		(5)		5	5		5	5	5
														T	6 (7)		6 (7)		(6) (7)	6 (7)		6 (7)	6 (7)	
															(8)		8		(8)	8		(8)	(7)	
															0		9		9	9		9	9	
															0	4	0		0			0	0	
3	С	LA	S	SRO	00	M/	'GF	RO	ŪP	N	A	ME								4	N	JME	BER	
																					0	Fυ	SED	
~	0	~					-	~		0			0	~		~		~					VER	
$\sum_{i=1}^{n}$	Õ	Ø	$\bigcirc$	0	Õ	$\bigcirc$	$\bigcirc$	Õ	Õ	$\bigcirc$	Q	$\bigcirc$	Õ	0	Õ	$\bigcirc$	Õ	$\bigcirc$	$\bigcirc$		_		JME	NTS
A)		$\sim$	A		(A)	A	(A)		(A)	(A)	A	A	(A)	A	A	(A)	A	A	(A)			EIN	-	
B) C)	B	B	$\sim$	B C	B	B C	B C	B C	B C	B C	B C	B C	B C	B C	B C	B C	B C	B C	B C		R	EIU	IRNE	:D
	© (D)		C		C) D		(D)	D	©	0 0	D	D	0 0	D	D	0 0	D	D	D					
E)	Ē	E			Ē	E	E)	E	Ē	Ē	E	Ē	Ē	$\sim$	E	Ē	Ē	$\sim$	(E)					
E)	F	$\sim$	F	F	F	F	F	F	F	F	F	F	F	F	F	F	F	F	F					
G	G	G	G	G	G	G	G	G	G	G	G	G	G	G	G	G	G	G	G		0	(		0
H	H	H	H	H	H	H	H	H	H	H	H	H	H	H	H	H	H	H	H		1	0	D	1
D																					2		-	2
<b>J</b>	J	J	J	J	J	J	J	J	J	J	J	J	J	J	J	J	J	J	(J)		3			3
K) L)	(K) (L)	(K) (L)	(K) (L)	(K) (L)	(K) (L)	K	(K) (L)	(K) (L)	(K) (L)	(K) (L)	K	(K) (L)	(K) (L)	K	(K) (L)	(K) (L)	(K) (L)	ĸ	(K)		4	(4)	-	4 5
ь) м)	M	$\sim$	M	$\sim$	M	M	$\sim$	M	M	M	M	M	M	$\sim$	M	M	M	(L) (M)	M		(5) (6)		-	5 6
N)	N	$\sim$	N	N	(N)	N	$\sim$		(N)	N	N	N	N		N	(N)	N	N	N		7	6	-	7
ົ	0	$\sim$	$\odot$	0	$\overset{\bigcirc}{\odot}$	$\odot$	() ()	0	$\overset{\smile}{\odot}$	0	0	0	0	$\sim$	0	0	$\overset{\bigcirc}{\odot}$	0	$\overset{\bigcirc}{\odot}$		(8)	(	<	8
P	P	P	P	P	P	P	P	P	P	P	P	P	P	P	P	P	P	P	P		9			9
Q	Q	Q	Q	Q	Q	Q	Q	Q	Q	Q	Q	Q	Q	Q	Q	Q	Q	Q	Q	Ľ				
R	R	R	R	R	R	R	R	R	R	R	R	R	R	R	R	R	R	R	R					
S	S	$\sim$	S	S	S	S	S	S	S	S	S	S	S	S	S	S	S	S	S					
T)	T	$\sim$	T	T	T	T	T	T	T	T	T	T	T	T	T	T	T	T	T					
U)	U	U	U	U	U	U	U	U	U	U	U	U	U	U	U	U	U	U	U					
V) N)	(V) (W)	(V) (W)	(V) (W)	(V) (W)	(V) (W)	(V) (W)	(V) (W)	(V) (W)	(V) (W)	(V) (W)	(V) (W)	(V) (W)	(V) (W)	(V) (W)	(V) (W)	(v) (w)	(V) (W)	(V) (W)	(V) (W)					
x)	X	X		X	x	x	(X)	x	(v) (x)	(v) (x)	x	x	x	x	x	(v) (x)	x	X	x					
~ 7)	Ŷ	Ŷ	Ŷ	Ŷ	Ŷ	Ŷ	Ŷ	Ŷ	Ŷ	Ŷ	Ŷ	$\tilde{\mathbf{Y}}$	Ŷ	Ŷ	Ŷ	Ŷ	Ŷ	Ŷ	Ŷ					
	$\sim$	Z		Z	Z		(Z)		Ż	Z		(Z)	Z		Z	Ż	Z	(Z)	(Z)					

### Arkansas Mid-Year Biology End-of-Course Examination January 2015 District Answer Document Transmittal Form – Biology

#### District LEA #: 99-99 District Name: Arkansas School District

This form must be completed and RETURNED to Questar with the USED answer documents and Students Not Tested Forms. The list below indicates the school(s) in your district that received answer documents or Student Not Tested Forms for the Biology End-of-Course Examination.

Indicate with checkmarks in the boxes below which schools are returning answer documents or Student Not Tested Forms to Questar.

<u>School LEA #:</u>	<u>School</u>	Qty. Answer Docs Shipped	Check the Box for School(s) Returning Answer Documents or Student Not Tested Forms
99-99-001	Arkansas Junior High School		
99-99-002	Arkansas North High School	99	
99-99-003	Arkansas South High School	35	

District Test Coordinator's Signature:

Telephone: (\_\_\_\_)

Date:

# ACTAAP

Arkansas Comprehensive Testing, Assessment, and Accountability Program

# Mid-Year Biology End-of-Course Examination Administration Feedback Form January 2015

Use this form to report any problems that occurred during the January 2015 administration of the Mid-Year Biology End-of-Course Examination.

District Name: \_\_\_\_\_ LEA #:

Person Responding:

Phone Number:

#### **FEEDBACK/COMMENTS**

Materials Receipt:				
Testing Materials/Manuals:				
Return of Materials:				
ther Issues:	_			

This form may be mailed, faxed, or e-mailed to:

Arkansas Customer Service Questar Assessment, Inc. 5550 Upper 147<sup>th</sup> Street West Apple Valley, MN 55124 FAX: 866-688-0419 ARCustomerSupport@QuestarAI.com

If you have any questions, please call Questar at 800-643-8547.



Use this form to record any questions you have regarding the Mid-Year Biology End-of-Course Examination that were not addressed during the Pre-Assessment meeting. All questions related to test materials and processing should be forwarded to Questar. All questions related to the program should be forwarded to the Arkansas Department of Education.

Return this form to the Questar representative during the workshop or mail/fax this form to:

Questar Arkansas Customer Service Questar Assessment, Inc. 5550 Upper 147th Street West Apple Valley, MN 55124 Telephone: 800-643-8547 Fax: 866-688-0419 Office of Student Assessment Arkansas Department of Education Four Capitol Mall, Room 305B Little Rock, AR 72201-1071 Telephone: 501-682-4558 Fax: 501-682-4886

# ACTAAP

Arkansas Comprehensive Testing, Assessment, and Accountability Program

DEVELOPED FOR THE ARKANSAS DEPARTMENT OF EDUCATION, LITTLE ROCK, AR 72201

QAI14065 DSTC AR1506

